Language: English





# PROJECT: FEASIBILITY STUDY ON THE ESTABLISHMENT OF THE AFRICAN EDUCATION FUND (AEF)

**COUNTRY: Multinational** 

**ECONOMIC & SECTOR WORK** 

February 2018

Team Leader : Mrs. Keiko Takei, Senior Education Economist, AHHD1
Team Members : Mrs. Patience Ekoh, Senior Education Analyst, AHHD1
Mr. Bodo Shem, Acting Executive Secretary, ADEA
Mr. Boukary Savadogo, AEF Lead Consultant, AHHD1
Mr. Keith Lewin, AEF Finance Consultant, AHHD1
Mr. Mohamed Diarra, AEF Finance Consultant, AHHD1
Sector Manager: Mrs. Salamata Ilboudo, Acting Manager, AHHD1
Sector Director: Mrs. Oley Dibba-Wadda, Director, AHHD0
Regional Director: Mr. Gabriel Negatu, Director General, RDGE

Mrs. Caroline Jehu-Appiah, Principal Health Analyst, AHHD2
Mr. Michel Guedegbe, Consultant, AHHD1
Mr. Mr. Baboucar Sarr, Consultant, AHHD1
Mr. Alemibola Joel Elegbe, Consultant, ADEA
Mr. Emmanuel Mutisya, Consultant, AHHD1
Mrs. Belinda Jeruto Chesire, Principal Cooperation Officer, FIRM2
Mr. Arun Kumar, Consultant, SNSP
Mr. Amadou Boly, Principal Research Economist, ECMR1
Mr. Ilyes Bdioui, Chief Finance Officer, JfYA, AHHD1
Mrs. Linda Dormeyan Sally, Principal Institutional Capacity Development Officer, RDTS0
Mrs. Elizabeth Wangui Goro, Senior Editor, SGLS1 (Editorial contribution)

# **Table of Contents**

ACRONYMS	iii
ACKNOWLEDGEMENTS	v
EXECUTIVE SUMMARY	vi
CHAPTER 1: INTRODUCTION	
CHAPTER 2: EDUCATIONAL FINANCING IN AFRICA	
2.1 Educational Financing Status Report	5 7
CHAPTER 3: STUDY FINDINGS	11 11 11
Financial Gaps and Magnitude of the AEF Agency Coordination Selectivity Eligibility Innovative Finance	13 13 14
3.3 Funding the AEF	19 20
4.1 Conclusion	21 21
ANNEXES	
Annex 1: AEF Concept Note  Annex 2: Summary of the reasons for creating the AEF according to ADEA	
Annex 3: Data Collection Methods	30
Annex 4: Levels of Commitment and Financing Gaps	32
Annex 5: External Finance as % GDP and Dependence	36
Annex 6: Matrix of Possibilities	39
Annex 7: Strategic Recommendations	42 42 43
Annex 8 - References	45

# **List of Tables**

Table 1 Gross Domestic Product/Capita and Allocation to Education	5
Table 2 Demographics and Out of School Children	6
Table 3 Enrolment Rates at Different Levels	7
Table 4 Cost per Student	7
Table 5 Projections of Financial Gaps	8
List of Figures	
Figure 1 Proportion of GDP spent on Education	32
Figure 2 Proportion of Government Budget Allocated to Education	33
Figure 3 Index of Effort - %GDP to Education x Education as % Public Budget	34
Figure 4 Proportion of GDP Needed with Current Costs for SDGL Goals	34
Figure 5 Proportion of GDP Needed for SDG(R) with Cot Reforms	35
Figure 6 Aid Dependence in LICs and LMICs	36
Figure 7 Total GDP by Country	37
Figure 8 GDP Per Capita Africa	37
ACRONYMS	

AAU	Association of African Universities
ADEA	Association for the Development of Education in Africa
ADF	African Development Fund
AEF	African Education Fund
AET	African Educational Trust Fund
<b>AEFDC</b>	AEF Development Committee
AfDB	African Development Bank
ANCEFA	African Network Campaign of Education for All
$\mathbf{AU}$	African Union
AUC	African Union Commission
<b>CESA 16-25</b>	Continental Education Strategy for Africa 2016 – 2025
<b>COMEDAF</b>	Conference of Ministers of Education of the African Union
DBSA	Development Bank of South Africa
<b>EADB</b>	East African Development Bank
EAC	East African Community
<b>ECOWAS</b>	Economic Community of West African States
<b>ECW</b>	Education Cannot Wait
EFA	Education for All
FRG	Fund Raising Group
GDP	Gross Domestic Product
GEMR	Global Education Monitoring Report
GER	Gross Enrolment Ratio
<b>GET Fund</b>	Ghana Educational Trust Fund
GFF	Global Finance Facility
HRST	Human Resources, Science and Technology
IDA	International Development Association

**ICFGEO** International Commission on Financing Global Education Opportunity

**IsDB** Islamic Development Bank

**ISESCO** Islamic States Educational, Scientific and Cultural Organization

JICA Japan International Cooperation Agency

LIC Low Income Countries

LMIC Low Middle Income CountriesMDB Multilateral Development BankMDGs Millennium Development Goals

**NEPAD** New Partnership for Africa Development

**NER** Net Enrolment Ratio

NTEF Norwegian Education Trust Fund ODA Official Development Assistance

OECD Organization for Economic Cooperation and Development
OIF International Organization of French Speaking Countries

SSA Sub Saharan Africa

**TET Fund** Tertiary Education Trust Fund of Nigeria

ToR Terms of Reference
TTF Technical Task Force

**TVET** Technical, Vocational Education and Training

UIS UNESCO Institute of Statistics

**UNESCO** United Nations Educational, Scientific and Cultural Organisation

**UNICEF** United Nations Children's Fund

**UNRWA** United Nations Relief and Works Agencies

**USAID** United States Agency for International Development

VAT Value Added Tax

WCEFA World Conference on Education for All

**WEF** World Education Forum

WIDE World Inequality Database on Education

#### **ACKNOWLEDGEMENTS**

We sincerely thank the Government of Japan, Ministry of Finance for funding this important feasibility study and for their continuing commitment to develop African institutions for the benefit of Africa's peoples now and in the future. We welcome the support and comments received from other major bilateral development partners. We also express gratitude to the President of The African Development Bank, Dr. Akinwumi Ayodeji Adesina, and the Vice President of The African Development Bank (AHVP) Dr. Jennifer Blanke, for their support of this critical enterprise designed to contribute to the role of the Bank in educational development in Africa.

The authors of this report wish to thank the Management and Staff of AfDB and ADEA who entrusted them with the important and exciting task of conducting the AEF feasibility study. The AHHD Director, Mrs. Oley Dibba-Wadda, the AHHD1 Acting Division Manager, Mrs. Salamata Ilboudo, the ADEA Acting Executive Secretary, Mr. Shem Bodo, and their collaborators led by the Task Manager, Dr. Keiko Takei, Senior Education Economist, AHHD1 and Alternative Task Manager, Dr. Patience Ekoh, Senior Education Analyst, AHHD1, Dr. Alemibola Elegbe, ADEA's focal point for the study, were instrumental in launching, facilitating and conducting the exercise. Other Bank and ADEA managers and staff who contributed to the success of the mission include the AfDB Deputy Director Generals and Country Managers of the countries that were visited and their collaborators.

Appreciation is also extended to the African Union Commission and its Regional Economic Communities (RECs), Government officials of the African countries visited (Botswana, Burkina Faso, Central African Republic, Côte d'Ivoire, Ethiopia, Gabon, Ghana, Morocco, Nigeria, Senegal, South Africa and Uganda), regional development banks, civil society organizations and private sector organizations. Respondents provided invaluable support to the team of consultants during the field trips and this facilitated a rich dialogue that allowed the mission to be completed successfully.

The authors take full responsibility for the views expressed in this report.

(AEF Feasibility Study Authors)

Dr Boukary Savadogo, Lead Education Consultant Professor Keith M. Lewin, Education Finance Consultant Dr Mohamed Cherif Diarra, Education Finance Consultant

# FEASIBILITY STUDY ON THE ESTABLISHMENT OF THE AFRICAN EDUCATION FUND (AEF)

# **EXECUTIVE SUMMARY**

- 1. This feasibility study for an African Education Fund (AEF) was commissioned by the African Development Bank (AfDB) and the Association for the Development of Education in Africa (ADEA) in a short period of three months commencing in October 2017. It seeks to determine the levels of interest and commitment of education stakeholders to the establishment of an AEF and make judgments about its feasibility.
- 2. In summary, the study found that the AEF is feasible and there are credible ways to foster the political will to establish it, mobilise public and private resources for its funding, and secure its hosting within an established Africa based multi-lateral institution. There is strong interest from African governments and other education stakeholders for the establishment of an AEF and a range of potential sources of funds have been identified.
- 3. The proposed AEF is different from existing international education financing initiatives because of its Africa-centric approach and mobilisation of African resources. It would capitalise on all the benefits that come from location in Africa, and have many comparative advantages including African ownership and accountability within the continent, fund development and management by African staff embedded in national contexts, responsiveness to African rather than global educational priorities, independence from the vagaries of volatile and unpredictable finance from international donors with uncertain conditionalities, ability to earmark funds for specific purposes to meet African needs, and capacity building and deployment of African technical assistance capabilities. It would seek to offer support for development in sub-sectors that are currently under-funded and overlooked by conventional funds.
- 4. Education in Africa remains under funded especially in fragile states and low income countries. Substantial external finance has been directed to Africa over the last two decades but has been shrinking in volume. The largest funds have single sub-sector priorities, e.g. basic education, or thematic concerns, e.g. gender, that overlook other parts of a balanced educational development strategy. Though there are many other sources of finance, they are fragmented and lack coherence in addressing Africa's educational needs at national and regional level. An additional US\$ 40 billion will be needed to finance education in Africa by 2030 to finance achievement of the Sustainable Development Goals for education. There is therefore plenty of opportunity for a new African owned Fund to develop innovative approaches to sustainable financing and to add value to existing mechanisms.
- 5. An AEF can assist in mobilising additional resources for educational investment that are sustainable and from within Africa. It can also contribute to institutional development that can strengthen governance and accountability through technical assistance and other support for public expenditure reviews, evidence based policy dialogue, inter-sectoral coordination of educational plans across Ministries, regional educational initiatives, and new approaches to the management of private sector investment in education. The fund would be catalytic and

designed to lead to robust gains in efficiency and effectiveness at system level that were self-sustaining and not dependent on long term support from the AEF.

6. The AEF is a proposal for a unique, Africa-initiated, continental level education fund designed, owned, led and managed by Africans. Its main purpose is to provide strategic support for the development of more efficient and effective education systems that are financially sustainable. The intention is that the AEF would have a substantial part of its funding from African sources to give meaning to ambitions for African ownership, continuity, accountability, and long term sustainability. The AEF would complement rather than compete with existing funding mechanisms, and seek to fill financing gaps. The AEF proposal resonates with recent comments by President Akufo Addo of Ghana that:

"We can no longer continue to make policy for ourselves, in our country, in our region, in our continent on the basis of whatever support that the western world or France, or the European Union can give us. It will not work. It has not worked and it will not work....It is not right for a country like Ghana 60 years after independence still having its health and education budget being financed off the generosity and charity of European taxpayers. By now we should be able to finance our basic needs ourselves.... Our concern should be with what do we need to do in this  $21^{st}$  century to move Africa away from being cap in hand begging for Aid, for charity, for handouts. The African continent when you look at its resources should be giving monies to other places. We have huge wealth on this continent."

Akufo Addo, Dec 4th 2017.

- 7. The AEF reflects a common interest in inclusive growth, sustainable development, and poverty reduction embodied in: (i) the United Nations 2030 Agenda for Sustainable Development (SDGS); (ii) Africa's Agenda 2063: The Africa We Want; (iii) the Continental Education Strategy for Africa 2016 2025 (CESA 16-25); (iv) ADEA's 2017 Strategic Framework for Action 2018-2022 and its Strategic Plan and (vi) the AfDB's Ten Year Strategy, its Human Capital Strategy and the High 5s commitment to improve quality of life. The High Five Goals of the AfDB electrification, food security, industrialisation, integration, and quality of life cannot be separated from investment programmes in education and ownership by Africans. Education is part of the definition of the quality of life and is part of the meaning of development.
- 8. ADEA argues that an AEF would add value to the AFDB education programme and is needed because of: (i) continuing structural problems in funding education from domestic revenue in many countries; (ii) inability of education systems to respond to demographic challenges and changing demands from the labour market; and (iii) new needs to balance national and regional priorities in Africa with global goals which do not differentiate between countries. ADEA's proposal for an AEF is outlined in a three page concept note and this is the basis for this feasibility study (Annex 1: ADEA 2017). The rationale for the AEF developed by ADEA is included in Annex 2 and indicates areas of added value.
- 9. To determine feasibility, seven broad areas of enquiry were identified. These are:
  - How could the AEF be funded and how should it be replenished?
  - What are the existing financial gaps and what magnitude of resources are needed?
  - How will the fund coordinate with other global funding mechanisms, where will it be located and how will it be managed?
  - Should the AEF selectively focus its support on specific sub-sectors?

- What should be the eligibility criteria for support: through grants, loans, credits, and technical assistance?
- How can the AEF benefit from innovative sources of finance in and outside Africa?
- What are the risks that need to be mitigated if the AEF is to develop?
- 10. A mixed methods approach was adopted to collect evidence and opinions from stakeholders across the continent through reviews of the literature, analysis of large data sets, interviews, questionnaire survey and focus groups. This report concludes that all the key questions of the enquiry have answers that indicate that the AEF should be established. In brief:
  - An AEF is feasible. It has strong support from potential stakeholders and beneficiaries; there are many unmet needs for educational investment across Africa; and there are new opportunities for domestic resource mobilization and fiscal reform to support sustainable educational development and reduce aid dependence.
  - The AEF can be funded from a variety of sources including member subscriptions, inclusion in an enhanced AfDB funding cycle, contributions from other MDBs, fiscal reforms for new revenue collection, more efficient collection of existing taxes, corporate tax reform, philanthropy, greater use of levies and taxes on natural resources, mobilisation of Africa's private capital in pension funds and elsewhere, and sequestration of proceeds of crime and tax evasion. Some or all of the other sources of revenue could be ring-fenced and attributed to funding the AEF through multi-lateral agreements of interested governments.
  - Tax revenues in Africa will rise as a result of real economic growth and more efficient tax collection. A "growth dividend" derived from earmarking a small proportion of the benefits of revenue growth could be used to finance the AEF.
  - The AEF should benefit from efforts to replenish global funds that work predominantly in Africa and from efforts to leverage the resources of Multilateral Development Banks including the AfDB by international initiatives on finance. Funds raised from Africa should be used to benefit African institutions and contribute to their financial sustainability.
  - If the AEF were to require US\$ 1 billion to be replenished every three years this is equivalent to about 0.01% of Africa's annual GDP. It is about 0.3% of the GDP of each of the seven largest economies. It is about 0.1% of all domestic tax revenue. It is a bit less than 0.4 % of all public education budgets. This is also less than 1% of annual spending on defence in Africa.
  - The AEF could give grants, concessional loans or provide loan guarantees. A Trust Fund giving grants is much simpler to establish than a lending fund and more relevant to the poorest countries. A trust fund needs capitalizing and periodic replenishment; a loan fund could become self-sustaining from interest payments over time but would need initial capitalization. Member states need to decide which option suits their purposes.
  - The AEF is a development fund. It should favour grants and concessional loans that respond to need and lack of ability to generate domestic resources. It should focus support on the poorer African countries and the poorest populations. It might also support innovations in higher income countries that have regional benefits.
  - The most attractive location for the AEF is for it to be hosted by the AfDB. This is consistent with African location and ownership, and would minimize start up and transaction costs associated with a new funding institution. Other options

- are conceivable but were not favoured by most of the respondents consulted. Other locations and more decentralized models for the AEF should be explored if they can show local ownership, accountability and mobilisation of resources.
- The financing gaps for education in Africa are very large and no Fund could fill the gap between what is currently provided and what is needed. African countries need to allocate 6% of GDP to education to achieve their goals. However, 48% of countries in Africa spend less than 4% of GDP on education and only 22% spend more than 6% *including* aid. About 43% of countries allocate less than 15% of government budgets to education and 26% allocate more than 20%. To reach or exceed 6% of GDP would cost at least another US\$ 15.5 Billion per year for the LICs and US\$ 26 Billion for the LMICs. Most of the additional cost would be in expanded lower and upper secondary school, and at tertiary level. The additional cost would be much greater for the LMICs than the LICs.
- The AEF could be established as a small fund (less the US\$ 50 million), a medium fund (less than US\$ 500 million), or a large fund (more than US\$ 500 million). Its reach and possible functions depend on its magnitude and replenishment methods. A choice needs to be made by stakeholders and a technical development group established to develop detailed plans for each option.
- Large funds have the scope to give grants and concessional loans, and fill finance gaps. They can support national projects owned and managed by Africans and regional initiatives that disseminate better practice at system level.
- Small funds should concentrate on technical assistance and research and development of innovations. Modest investments can have a high leverage on changes in effectiveness and increases inefficiency if they make use of evidence based approaches to policy and practice. Small amounts invested in fiscal reforms can be very cost effective in improving domestic revenue flows and the sustainable financing of education.
- The AEF should start on a scale consistent with realistic goals for initial capitalization. This is likely to be in the range of US\$ 50 million to U\$ 250 million depending on the willingness of member states to commit resources. The proposed Fund Raising Group will be tasked with seeking the necessary funding.
- A grant giving Trust Fund is much simpler to establish and administer than a lending fund, quicker to start up, and more relevant to the poorest countries. It needs periodic replenishment. A Loan Fund needs larger capitalization but could become self-financing in the medium term. Its loans generate debt with the risk of default.
- The AEF should coordinate with other sources of multilateral and bilateral financing for education to avoid duplication and add value. One aspect of this coordination will be for Partners to agree on thematic priorities for the AEF. These could include STEM and HEST and other areas of critical under investment. The AEF will be funded from African sources with contributions from international donors who share its ambitions. It should be no more difficult for the AEF to resolve issues of coordination than it is for the existing institutions that finance education in Africa.
- The AEF should be open to all African countries. However, it will need to be selective especially in a startup period since it cannot work across all countries at the outset. It therefore needs to make strategic choices about which countries might be founding members, which sub-sectors it should invest in, and what level of activity it could sustain.
- Innovative sources of finance could contribute to the funding of the AEF.

  There are many possible sources that include development bonds, debt

- rescheduling, philanthropic pledges, hypothecated taxes, corporate tax reforms, and general fiscal reforms. Most funding for the AEF should come from streams of revenue rather than ad hoc replenishments. The Ghana GET fund and Nigeria's TET fund are examples of what is possible. The AEF should welcome support from any source that is appropriate and does not generate unsustainable debt.
- The proposed AEF carries with it risks that can all be mitigated. These are risks of getting the full support of governments, limited initial funding, failure to replenish, lack of agreement on location, slow development of programmes for grants and loans, and difficulty in establishing its African identity.
- 11. This study should now be shared with potential owners and beneficiaries of the fund including the AU, Governments, RECs, Regional Development Banks, the IsDB and the Government of Japan, the DBSA and EADB, and key private sector stakeholders.
- 12. The next steps in establishing the AEF will require formation of a *Technical Task Force* (TTF) with an appropriate budget to make a specific proposal for the funding, location, and modus operandi of the AEF leading to a detailed business case and strategically focussed advocacy to mobilise support at the highest levels. The findings of this feasibility study provide a sound basis for drafting Terms of Reference for the TTF.
- 13. In parallel, a *professional Fund Raising Group* (FRG) is needed to start work on the initial capitalisation and medium term replenishment of the AEF from the sources identified in this report. Terms of Reference for the FRG will be needed that reflect the findings of this feasibility study.
- 14. An *AEF Development Committee* (AEFDC) needs to be established with representation of key stakeholders. It will have to be funded to take forward the AEF proposal under the leadership of a high profile African professional Chief Executive Officer with a successful track record in education and development. This Committee can then be charged with making the choices that this feasibility study identifies as necessary for the development of the AEF.
- 15. Specific recommendations on the steps that need to be taken if the proposed AEF is to evolve from an idea into an institution are attached. Annex 6 presents the Matrix of Possibilities related to the key issues. Annex 7 provides a road map of short term, medium term and long term actions by AfDB, and ADEA and identifies complementary steps to be taken by the African Union and African governments and other agencies. The TTF and FRG should work towards presenting their proposals to an AEF regional conference.
- 16. Now is the time to translate the rhetoric of African endogenous development into real commitment and actions and transcend earlier failed attempts to create a pan-African educational investment fund. More than anything else the AEF will need the full commitment of African member states who will be the owners of the AEF. They will be both contributors to and beneficiaries of the AEF. They will need to agree on a vigorous, high level leadership of unimpeachable integrity, and the appointment of a founding CEO who can inspire commitment, create organisational structures, and embed institutional values in a new Fund for Africa that is pro-active, pro-poor and able to translate development dreams into educational realities.

# FEASIBILITY STUDY ON THE ESTABLISHMENT OF THE AFRICAN EDUCATION FUND (AEF)

# CHAPTER 1: INTRODUCTION

# 1.1 Introduction

- 1.1.1 This feasibility study for an African Education Fund (AEF) was commissioned by the African Development Bank (AfDB) and the Association for the Development of Education in Africa (ADEA) in October 2017. It seeks to determine the levels of interest and commitment of stakeholders to the establishment of an AEF and make judgements about its feasibility.
- 1.1.2. In summary, the study found that the AEF is feasible and there are credible ways to foster the political will to establish it, mobilise public and private resources for its funding, and secure its hosting within an established Africa based multi-lateral institution. There is strong interest from African governments and other education stakeholders for the establishment of an AEF and a range of potential sources of funds have been identified.
- 1.1.3 The proposed AEF is different from existing international education financing initiatives because of its Africa-centric approach and mobilisation of African resources. It would capitalise on all the advantages that come from location in Africa, staff with long experience in different education systems, facilitation in most African languages, and easy access to all the human capacity of the continent. It would seek to support development in sub-sectors that are currently underfunded and overlooked by conventional funds.
- 1.1.4 Education in Africa remains under funded, especially in fragile states and low income countries. Substantial external finance has been directed to Africa over the last two decades but has been shrinking in volume. The largest funds have single sub-sector priorities, e.g. basic education, or thematic concerns, e.g. gender, that overlook other parts of a balanced educational development strategy. Though there are many other sources of finance, they are fragmented and lack coherence in addressing Africa's educational needs.
- 1.1.5 An additional US\$ 40 billion will be needed per year to finance education in Africa by 2030 to support achievement of the Sustainable Development Goals for education. Most of the resources needed will have to come from African governments who will need to increase domestic revenues and make better use of the resources available. Aid is likely to diminish as a proportion of total educational financing. There is therefore plenty of opportunity for a new African owned Fund to develop innovative approaches to sustainable financing and to add value to existing mechanisms within a new approach to development that is endogenously financed and driven.
- 1.1.6 An AEF can assist in mobilising additional resources for educational investment that are sustainable and from within Africa. It can also contribute to institutional development that can strengthen governance and accountability through technical assistance and other support for public expenditure reviews, evidence based policy dialogue, inter-sectoral coordination of educational plans across Ministries, regional educational initiatives, and new approaches to the management of

private sector investment in education. The fund would be catalytic and designed to lead to robust gains in efficiency and effectiveness at system level that were self-sustaining and not dependent on long term support from the AEF.

1.1.7 This report introduces the concept of the AEF, reviews the financing challenges for education in Africa using large scale data sets, reports on feedback from stakeholders about different aspects of the AEF, and identifies ways forward for the AfDB, ADEA and AU if a decision is made to establish an AEF.

# 1.2 Concept of the African Education Fund

- 1.2.1 The proposed AEF is a unique, Africa-initiated, continental level education fund owned, designed, led and managed by Africans. Its main purpose is to provide strategic support for the development of more efficient and effective education systems which are financially sustainable (ADEA 2017a). It seeks to complement and add to existing funding mechanisms at the national, regional, continental and international levels rather than to enter into competition. The intention is that the AEF would grow to ensure that much of its funding would come from African sources to give meaning to ambitions of African ownership. This does not preclude external assistance, merely asserts that ownership is linked to majority financing. This is the best long term strategy that can retain the identity, diversity and ambitions of different African education systems. Their independence and interdependence are a strength that an AEF can nurture through support for gains in efficiency, effectiveness and equity, and reforms to generate sustainable educational development that does not depend on external assistance.
- 1.2.2 Economic growth and fiscal reform make it increasingly possible for governments to self-finance from domestic resources in many low middle income countries. The number of fiscal states in Africa able to finance public expenditure from domestic revenue is increasing year on year. Dependence on external financing should diminish over time. The benefits of the AEF will be to demonstrate Africa's ability to manage investment in education at a national and regional level, meet new needs for educational financing that will otherwise remain unmet, and catalyze investments in human capital that can respond to changing labour markets and emerging global opportunities.

"We can no longer continue to make policy for ourselves, in our country, in our region, in our continent on the basis of whatever support that the western world or France, or the European Union can give us. It will not work. It has not worked and it will not work....It is not right for a country like Ghana 60 years after independence still having its health and education budget being financed off the generosity and charity of European taxpayers. By now we should be able to finance our basic needs ourselves.... Our concern should be with what do we need to do in this  $21^{st}$  century to move Africa away from being cap in hand begging for Aid, for charity, for handouts. The African continent when you look at its resources should be giving monies to other places. We have huge wealth on this continent."

Akufo Addo, Dec  $4^{th}$  2017.

1.2.3 External assistance has played an important role in accelerating educational development and will continue to do so in the foreseeable future. There are many contributors including the World Bank, the Global Partnership for Education (GPE), other multilateral agencies, bilateral

assistance programmes, philanthropy, sovereign wealth funds and private sector contributions. The GPE is providing on average about US\$ 10-15 million per year averaged across more than sixty GPE member countries, and has just achieved a US\$ 2.3 billion replenishment for the three years 2018-2020 (GPE 2018). Education Cannot Wait (ECW) has mobilised US\$ 200 million. The World Bank provides about US\$ 1.4 billion a year globally for education and UNICEF spends about US\$ 600 million globally. The IsDB allocated about US\$300 million to education globally. Currently, the AfDB is a minor contributor to educational aid and it allocates about US\$ 83 million to concessional loans and US\$ 56 million to non-concessional loans to education per year. OECD DAC countries disburse about US\$ 12 billion to educational aid in total each year. Large though the global numbers are, they represent no more than about 5% of recurrent expenditure on education and ebb and flow with the geopolitics of aid. External assistance is useful but ultimately Africans have to assert their leadership and accept full responsibility for funding education across the continent.

- 1.2.4 For the AfDB and ADEA, the AEF initiative takes place within a strategic context framed by policies, strategies at the global, regional and institutional levels that share a common interest in inclusive growth, sustainable development, and poverty reduction. These policies and strategies are embodied in: (i) the United Nations 2030 Agenda for Sustainable Development (UN 2016); (ii) the Africa's Agenda 2063 which aims at repositioning education for sustainable development (AUC 2015); (iii) the Continental Education Strategy for Africa 2016 2025 (CESA 16-25) (AUC 2016); (iv) the AfDB Ten Year Strategy and its emphasis on the High 5s (AfDB 2016); and (v) ADEA 2018 Strategic Framework for Action and Strategic Plan 2018-2022 (ADEA 2017) with its focus on quality improvement and learning outcomes (ADEA 2018).
- 1.2.5 A vision for an African Education Fund (AEF) was first formulated by the African Union (AU) at its Summit in January 2007. The AU called for an education fund following the recommendations of COMEDAF II of September 2006 during the launch of the 2nd Decade of Education for Africa Plan of Action. The momentum for an AEF was regenerated and endorsed at the highest political levels at the ADEA Triennale held in March 2017 in Dakar. Most recently the AfDB's President re-enforced the Bank's support for the establishment of the AEF in his keynote speech, delivered at the STI Forum in Cairo in mid-February 2018, suggesting a tripartite arrangement between AfDB, IsDB and ADEA in setting up AEF.

# 1.3 Rationale for the AEF

- 1.3.1 ADEA argues that an AEF is needed because of: (i) continuing structural problems in funding education from domestic revenue in many countries; (ii) inability of education systems to respond to demographic challenges and changing demands from the labour market; and (iii) new needs to balance national and regional priorities in Africa with global goals which do not differentiate between countries. Their proposal for an AEF is outlined in a three page concept note and this is the basis for this feasibility study (Annex 1: ADEA 2017). The ADEA rationale for the AEF is included in Annex 2.
- 1.3.2 The reasons for establishing the AEF mirror those for setting up the AfDB as a regional institution in 1964. The purpose of the AfDB is to contribute to the sustainable economic development and social progress of its regional members in Africa (AfDB 2011). It makes use of

all the advantages that come from location in Africa, a majority of staff from African member states speaking most African languages, and easy access to the human and physical infrastructure of the continent. The AfDB aims to "mobilise and increase in Africa, and outside Africa, resources for the financing of investment projects and programmes; (and) promote investment in Africa of public and private capital in projects or programmes designed to contribute to the economic development or social progress of its regional member". It seeks to "provide such technical assistance as may be needed in Africa for the study, preparation, financing and execution of development projects or programmes" (AfDB 2011). The AfDB now has assets of over US\$100 billion and its Africa Development Fund ADF was recently replenished with US\$14 billion. Despite this the education programmes of the AfDB remain a minor part of its activities, much smaller than other international education funds operating in Africa, and are dwarfed by needs to invest more in education across the continent.

1.3.3 The AEF has a specific sectoral focus on educational investment and seeks to invest in Africa. Like the AfDB, the intention of the AEF is to "co-operate with other international organisations pursuing a similar purpose and with other institutions concerned with the development of Africa" but to do so with the advantages that would stem from an African location of problem diagnosis, management and funding. The existence of global financial institutions that cover all regions with a high level of generality strengthens the case for an AEF that has a special African identity and sensitivity to Africa's needs. This may be preferable to allowing global funds to leverage African assets to support a global agenda that may not always resonate with the development priorities of African countries.

# 1.4 Purpose and Structure of the Feasibility Study

- 1.4.1 The overarching question of this study is whether the creation of an African Education Fund (AEF) is a feasible strategic option. This enquiry used documentary analysis, interviews with key informants, the responses to a questionnaire, and the analysis of secondary data to provide evidence for its conclusions and recommendations. The study methods are described in Annex 3.
- 1.4.2 This feasibility study is not itself a detailed business plan for an AEF. This study provides a basis for decision making on how to proceed and identifies many issues that will inform the development of a business plan. A business plan should be developed with stakeholders if the recommendations of this report are accepted.
- 1.4.3 This study is important for three reasons. First, this analysis will help key stakeholders make informed decisions about options for educational financing and approaches to closing funding gaps in African educational systems. This should put them in a better position to raise new resources for their systems and own the process of sustainable financing. Second, the study collates opinions from a wide range of stakeholders within and outside Africa that indicates the strength of support for the proposal made for an AEF and identifies possible contributors. Third, the study shows how relevant, timely, appropriate and useful an AEF is and how it can complement existing resources to enhance access, efficiency and effectiveness in education.
- 1.4.4 This summary study report is organised in four chapters. Following this introductory chapter, the second chapter profiles financing issues for education in Africa. Chapter three contains

the findings of the feasibility study. Chapter four collects together the conclusions and recommendations. The Main Report contains extensive further analysis and recommendations.

#### CHAPTER 2: EDUCATIONAL FINANCING IN AFRICA

# 2.1 Educational Financing Status Report

- 2.1.1 The problems of funding educational development in Africa have many dimensions. They result from the interplay of the fundamental determinants of demand on public budgets. These are the desired levels of enrolment and completion of school, the number of children in the school age population, and the cost per child of providing educational services. These variables determine what proportion of GDP and the national budget is needed to provide school places for all children and the level of participation that is judged desirable at higher levels in publically funded institutions. African countries are distributed across three groups. These are Low Income Countries (LICs), Low Middle Income Countries (LMICs) and a small number of Upper Middle Income Countries (UMICs) (Annex 5, Figure 8). Differences in demography, costs, fiscal efficiency and political create greatly varying problems of educational financing across the continent (Lewin 2015).
- 2.1.2 After five decades of independence, and massive volumes of external assistance, Africa has the largest proportion of children who do not attend primary school, the smallest proportion of its population completing secondary schools, and the largest challenges in financing mass higher education of any region of the world (UNESCO 2015). The problems of funding educational development have many dimensions, some of which are specific to the continent and others which are found across the developing world (UNICEF 2015). Financial sustainability is fundamental to cumulative development, balanced investment, and national identity (Lewin 2008).
- 2.1.3 The profile of the LICs and LMICs in Africa on key indicators<sup>1</sup> is as follows<sup>2</sup>. LICs have an average GDP per capita of about US\$600 (PPP 1,680) and LMICs about US\$ 2,775 (PPP 7,200). LMICs are on average about four and a half times richer than LICs on a per capita basis. The total GDP of all LMICs is about US\$1,980 billion and the LICs US\$ 340 billion. Financially, Africa's wealth, and the resources for education, are concentrated in LMICs, and especially in the largest and richest LMICs.

Table 1: Gross Domestic Product/Capita and Allocation to Education

	Purchasing Power Parity GDP Per Capita per Capita		Education as % GDP	Education as % Government Budget
	US\$	PPP\$		
LICs	598	1,680	4.1	16.6
LMICs	2,775	7,206	4.8	17.2

<sup>&</sup>lt;sup>1</sup> Data are for the last year available from UNESCO Institute of Statistics (UIS). In most cases this is 2016.

<sup>&</sup>lt;sup>2</sup> The number of UMICs is too small for statistical averages to be meaningful

- 2.1.4 The allocations to education by governments average 4.1% of GDP in LICs and 4.8% in LMICs in Africa. These amounts include external assistance to education support which in some countries may exceed a third of the public budget. Education as a proportion of all government spending is about 16.6% of total government spending for education in LICs, and 17.2% for LMICs. Within this, the proportions allocated to primary, secondary and tertiary education in the LICs are 1.8%, 1.3% and 1%, and in LMICs are 1.7%, 1.9% and 0.9%. There is therefore a tendency for LMICs to allocate more to secondary and a little less to tertiary as a percentage of their total commitment.
- 2.1.5 There is surprisingly little difference between LICs and LMICs in the average proportion of government budgets allocated to education and there is thus no obvious sense that richer countries in Africa prioritise education more than poorer ones. However, there are large differences in the proportion allocated between individual countries and this is significant in terms of indicating the level of political will to support educational development and extend its reach to all of the population (Annex 4). It also appears that allocations to health as a percentage of GDP are now likely to be larger than they are for education (Annex 4).
- 2.1.6 The demand for educational financing depends on how many children are enrolled. The population of the African LICs is about 570 million and of the LMICs about 670 million. LICs have a younger population with 15.5% being of primary school age compared to 13% in LMICs. These proportions are high and indicate that demographic transition has not occurred in most countries in Africa<sup>3</sup>.
- 2.1.7 Child population growth rates are lower in the LMICs, especially those with high GDP per capita where demographic transition may be starting (UN Population, 2015). Most countries will not see a decline in the number of children until after 2050. The result of continued high child population growth is that demand for school places will continue to grow rapidly. Most of these new places are at secondary level and above where expansion is made up of population growth and increased participation in secondary schools.
- 2.1.8 Out of school children are concentrated in LICs where UIS estimates that there are about 13 million primary age children with a further 2.3 million in LMICs as shown in Table 3. UIS estimates as many as 32 million primary age children are out of school in Africa if projections for missing data are included.

Table 2: Demographics and Out of School Children

	Total Population			Primary Age	Out of School Primary	
		%	%	%	<b>'000</b>	
LICs	573,301	2.7	2.1	15.5	13,127	
LMICs	671,478	1.8	1.4	13.2	2,330	

2.1.9 LICs and LMICs have similar Gross Enrolment Rates (GERs) at primary level. These now average 102% and 103% respectively. Primary completion rates do differ and average 50% in LICs

6

<sup>&</sup>lt;sup>3</sup> The exceptions are in North Africa and in some small island States.

and 75% in LMICs indicating that as many as half of all children are not completing primary school on schedule in LICs. At the same time 30% of students are overage in LICs and 21% in LMICs. Low completion rates are correlated with over age enrolment and progression. This core problem of over age children is widespread and could be of interest for the AEF.

2.1.10 GERs for the whole of secondary school average nearly 40% in LICs and 70% in LMICs. The NER for Lower Secondary is 60% in LICs and about 80% in LMICs. The implication is that less than half of all children in LICs complete lower secondary and fewer do so on schedule with appropriate levels of learning achievement. The largest gaps in school enrolment between rich and poor are in secondary in LICs. These gaps are much larger than those correlated with gender. LICs have far fewer students at tertiary level with only 7% GER in LICs compared to 20% in LMICs as illustrated in Table 4.

**Table 3: Enrolment Rates at Different Levels** 

	GER Primary	Primary Completion	GER Secondary	NER Lower Secondary	GER Tertiary
	%	%	%	%	%
LICs	102	49	38	59	7
LMICs	103	74	65	82	20

- 2.1.11 Costs per student are central to financial gaps. Costs per student can be varied whereas the proportion of school age children in the age group is fixed in the short term. Surprisingly, average costs per student as a percentage of GDP per capita at primary are similar in LICs and LMICs and average about 12% as shown in Table 5. LICS have relatively more expensive secondary school systems than LMICs. Tertiary education is much more expensive.
- 2.1.12 These differences are reflected in the US\$ costs which show that though LMICs are more efficient at secondary and tertiary levels in terms of cost per student as a percentage of GDP, the actual amounts this represents in US\$ are four times greater at primary and secondary levels than they are in LICs. Thus gaps in funding arising from per student costs will be at least four times more expensive to fill in LMICs than in LICs. This is a critical observation for the proposed AEF. The same amount of money can have far more impact in LICs all things being equal. LICs are more likely to need grants or highly concessional forms of financing than LMICs.

**Table 4: Cost per Student** 

	Primary/ Student % GDP/Cap	Secondary/ Student % GDP/Cap	Tertiary/ Student %GDP/Cap	Primary/ Student US\$	Secondary/ Student US\$	Tertiary/ Student US\$
LICs	12	24	171	185	321	2,271
LMICs	13	20	68	820	1,239	4,222

# 2.2 Analysis of Financial Gaps

2.2.1 We have estimated the gaps in funding necessary to achieve the goals set by governments and the Sustainable Development Goals using country by country data. African countries are

separated into the LICS and LMICs since the richer countries have much higher costs and bigger financing gaps in US\$ values, but lower absolute levels of educational need.

- 2.2.2 Detailed modelling undertaken for this report indicates that if both primary and lower secondary schools were to be universalised in Africa, the amounts needed for education would be about 5.3% of GDP in LICs and 5.8% in LMICs<sup>4</sup>. This is shown in Table 5: Scenario 1 below. This uses average values of key parameters chosen for education systems in Africa. With the levels of enrolment and costs shown, LICs currently spend about 3.6% of GDP on education and LMICs spend 4.2%. This is consistent with the 4.1% and 4.8% reported in aggregate figures by UIS (Table 2) which includes rather than excludes the contribution of aid. Our estimates differ from those of the International Finance Commission (ICFGEO) since our model is bespoke for AU member states and makes more inclusive assumptions based on African aspirations.
- 2.2.3 The model shows what would be necessary to achieve full enrolment, i.e. GER 105% in primary and secondary in LICs and LMICs, GER 30% at tertiary in LICs and GER 50% in LMICs in Table 5: Scenario 2. This can be achieved with a little over 6.6% of GDP in LICs and 6.1% of GDP in LMICs if cost saving reforms reduced costs per student at lower and upper secondary and higher education. In this model, it would also be possible to increase costs per child at primary level from 12% to 14% of GDP per capita to improve quality. This scenario does not compute the costs of providing universal access to pre-school that would add between 0.5% of GDP to the total cost.

**Table 5: Projections of Financial Gaps** 

Scenario 1	GER	Cost per Child US\$	% Gross Domestic Product Needed	Total Billion US\$	Scenario 2 GER	Cost per Child US\$	% Gross Domestic Product Needed	Total Billion US\$	" Gap " Billion US\$
LICs									
Primary	102	12	1.9	9.7	105	14	2.2	11.1	1.4
Lower Secondary	60	20	0.8	4.3	105	20	1.4	7.2	2.9
Upper Secondary	20	30	0.4	1.8	105	30	1.8	9.2	7.4
Higher	7	170	0.5	2.4	30	100	1.2	6.2	3.7
Total			3.6	18.3			6.6	33.7	15.4
LMICs									
Primary	103	13	1.7	24.8	105	14	2.0	27.9	3.1
Lower Secondary	85	20	1.0	14.5	105	20	1.2	17.1	2.6
Upper Secondary	50	25	0.7	9.8	105	30	1.7	23.5	13.7
Higher Total	20	75	0.8 <b>4.2</b>	10.7 <b>59.8</b>	50	50	1.3 <b>6.1</b>	17.8 <b>86.4</b>	7.1 <b>26.5</b>

2.2.4 The result of the modelling is to show that to reach or exceed 6% of GDP would cost at least another US\$ 15.5 Billion per year for the LICs and US\$ 26 Billion for the LMICs. Most of the additional cost would be in expanded participation in lower and upper secondary school, and at

 $<sup>^4</sup>$  Universal pre-primary school would add between 10% and 20% to these estimates depending on the delivery methods and costs per child.

tertiary level. The additional cost would be much greater for the LMICs than the LICs because their systems are much more expensive. However the LMICs are more likely to be able to finance the additional costs themselves if the political will exists.

- 2.2.5 The analysis leads to the conclusion that the amounts needed are much larger than current or planned disbursements of aid which are unlikely to realise much more than US\$ 5 billion per annum for Africa. The recent GPE replenishment appears to have raised about US\$ 750 per annum for three years for it global fund and this was less than anticipated. The financing gap is recurrent and would have to be supported from domestic revenue sooner or later. Grants are not useful for recurrent financing. If African countries did allocate 6% of GDP to education, they could go a long way towards financing universal access to grade 9, and expanded access to higher levels. However, 48% of countries in Africa spend less than 4% of GDP on education and only 22% spend more than 6% *including* contributions from aid. About 43% of countries allocate less than 15% of government budgets to education and 26% allocate more than 20%.
- 2.2.6 If the share of the government budget for education was not to exceed 20% of the total government spending (which is about 15% greater than is the current average) the amount collected from domestic revenue would have to increase sharply from the current average of about 17% of GDP to over 25% to achieve spending on education over 6% of GDP. If countries did allocate 20% of the government budget to education, and only collected 17% of GDP in domestic revenue to fund government services, then only 3.4% of GDP would be allocated to education (20% of 17%). This is not nearly enough. Thus achieving substantial increases in levels of domestic revenue needed to finance government spending on education requires very substantial fiscal reform and much more effective revenue collection. It also requires more efficient translation of revenue into high quality educational services that result in learning. This could be an important focus of AEF investment and technical assistance alongside building on AFDB thematic concerns, e.g. STEM, HEST and TVET, all of which have shortfalls on the supply side in terms of labour market needs.
- 2.2.7 Estimates of recurrent costs include projections of the cost of teachers' salaries. These are factored into the cost per student. This does not account for the cost of training teachers. The number of new teachers needed is likely to be very large. Assuming growth in enrolment to 105% at all levels and child population growth of 2% in LICs and 1% in LMICs the number of students will increase from 122 million to 239 million in LICs and 131 million to 221 million in LMICs. Over 60% of new teachers needed will be at secondary level. In all, at least 15 million new teachers will be needed to meet increasing student numbers and compensate for attrition estimated at 3% per year. In addition many pre-school teachers will need to be employed. The number is difficult to estimate but could be as many as an additional 2 million. The number of tertiary college lecturers would also have to expand but this needs costing separately since there are so many ways this could be achieved.
- 2.2.8 The issues that surround teacher supply and demand will be prominent in all African countries. This is both to ensure that there are enough qualified teachers to staff schools with acceptable class sizes, and because quality improvement in learning depends most directly on the quality of teachers. The AEF may choose to address these issues at one or other levels where shortages are endemic and a real constraint on growth.

2.2.9 The capital costs of expansion are additional to these estimates. A total of 9.2 million new classrooms will be needed in LICs in Africa and 8.6 million in LMICs. Most of the new classrooms will be at secondary level. We estimate 65% in LICs and 55% in LMICs. If the costs of classrooms are US\$ 10,000 per classroom at primary and US\$15,000 at secondary then the total cost to meet demand until 2030 is about US\$ 73 billion in LICs and US\$53 billion in LMICs. These amounts appear large but are for an investment over as much as 50 years. Looked at this way, the annual spending could be managed to be less than US\$ 10 billion a year across Africa initially tapering off to much less as the stock of buildings increases and demographic transition eventually happens.

# 2.3 The Financing Dilemma

# 2.3.1 Our analysis shows that:

- The gap between what African countries spend on education and what they need to spend is very large. In LICs, an additional US\$15 Billion a year would be needed and in LMICs about US\$27 Billion. These gaps would require a doubling of current expenditure in LICs and a 50% increase in LMICs.
- The most intractable financial gaps are in recurrent expenditure. The demand needs allocations of 6% of GDP to education and more than 20% of the government budget.
- At least US\$120 Billion of capital spending will be needed to provide space for expanded cohorts of learners.
- An additional 15 million teachers will need to be recruited and trained by 2030.
- Costs per student are uneven between levels. Twice as much is spent on a secondary child as a primary child and up to 15 times as much on a tertiary student.
- On average 52% of the population live below national poverty lines in LICs and 27% in LMICs in Africa. Costs in LICs and LMICs make education above primary level widely unaffordable for most children below the second quintile of household income.
- Structural changes could facilitate greater enrolment and expanded access without diminishing quality, greater productivity could lead to better salaries for teachers, and more equitable methods of cost sharing could be facilitated.
- Large amounts of external finance can begin to create dependence which may undermine domestic politics and discourage tax collection to support public services like schools.
- The analysis of financial gaps indicates critical areas of need including tertiary level financing, TVET reform, and pre-school.
- Fundraising for the AEF within Africa should concentrate on those countries with the largest economies with the most capacity and will to finance a Pan-African initiative.
- 2.3.2 This analysis leads to the conclusion that the bulk of financing for African development will need to come from domestic resources. As the President of the AfDB has said "I personally think African countries will look a lot to the domestic market to mobilize the huge amount of capital that is there. What is needed is to have better regulations so that the pension funds can invest in asset classes such as infrastructure and so on" (Adesina 2016). Pension funds are one of several possible sources of funds to finance the AEF along with enhanced tax revenues and hypothecated levies, prevention of fraud and corruption, and sequestration of the proceeds of crime. The main options are discussed later in this report. ADEA has made the case for a new approach to financing

education driven by domestic commitments and financed more from within the continent than from outside (ADEA, 2017b). The AEF can be in the forefront of making this happen.

#### **CHAPTER 3: STUDY FINDINGS**

#### 3.1 Overview

3.1.1 This chapter synthesises insights from the consultation exercise with key informants under the thematic questions that framed the study. It then collates insights into funding the AEF and identifies a wide range of options. The next section provides a risk analysis and mitigation strategies. Lastly the matrix of possibilities is introduced which systematically presents options for the development of the AEF. This can be used as a basis for the development of a detailed business plan.

# 3.2 Responses to the Key Questions

3.2.1 This section collates findings from the survey questionnaire and focus groups conducted during the consultations and from analysis of other data. Detailed information from the interviews, questionnaires and focus groups is reported separately in the main report. The responses are organised in relation to thematic headings - funding and location, financial gaps and magnitude, agency co-ordination, selectivity, eligibility, and innovative finance. Perceptions of risks are discussed in a separate section.

# **Funding and Location of an AEF**

- 3.2.2 Views on the method of funding for the AEF varied. Many different possible sources were mentioned in the discussions. These include member subscriptions, endowment fund financing and Waqf, integration into the budget system of the AfDB, loans from another MDB, resources generated by debt rescheduling, subscription from AEF members, earmarked taxes, and confiscation of proceeds of crime. Other sources mentioned include corporate contributions, philanthropists, and matching funding systems, e.g. the GPE. It was felt that if resources were raised in Africa by governments and by lending banks, the assets realised should be under the control of African organisations and accountable to African institutions.
- 3.2.3 There was a strong preference for the AEF to be hosted within the AfDB. This was seen to be efficient in terms of infrastructure and procedures. There would open up options for funding including incorporating the AEF into the AfDB replenishment cycle, leveraging the AfDB loan book, and co-financing from other MDBs and JICA. There was interest in establishing an endowment fund financed by donation of start-up capital or land assets as is the case with Waqf.
- 3.2.4 There was support for the idea that if the AEF was to be an African Institution able to determine its own priorities, then it would have to raise a majority of its finance from African sources. If each country in Africa contributed US\$ 10 million on average, then this would generate over US\$ 500 million per year. Improved revenue collection under existing tax legislation and

reductions in tax avoidance could be used to finance the contributions. Non-African agencies took different views on the extent it would be possible to be minority shareholders and contributors to an AEF that was African managed and controlled.

3.2.5 Those interviewed favoured an AEF that operated as a Trust Fund giving grants, than a development Bank giving loans. Several reasons were given. These include first that needs for a new fund were best served by a catalytic facility that could offer specific inputs for specific purposes rather than general budget support or loans for service delivery. Second, grants do not generate debt which has to be serviced and managed and has risks of default. Third, concessionary loans under IDA have been expanded. Low income countries already qualify for these and there would be no value added in competing with this facility. There was disagreement with the proposition that the AEF should give concessional loans to low middle income countries as the ICFGEO is proposing. Most informants favoured shorter rather than longer term grant financing for specific purposes, with fixed end points and clear exit routes.

# Financial Gaps and Magnitude of the AEF

- 3.2.6 There was agreement that the size of the financing gaps in Africa was so large that there was plenty of headroom for a new fund to contribute to closing gaps without duplicating existing mechanisms. Meeting the education SDGs across SSA is estimated to cost as much as US\$40 billion a year more than national governments' recurrent expenditure on education in 2016. There are 55 African member States of the AFDB. If US\$ 1 billion was raised each year and allocated equally per person, it would amount to about 80 cents per person. If it was allocated per child (3 years 18 years) it would be equivalent to about US\$ 3 per child. On average, low income countries currently spend about US\$ 100 per year per primary school child. No imaginable fund would be large enough to fill all the finance gaps in education in Africa. The size of the AEF will be determined by the appetite to fund it from within Africa.
- 3.2.7 It was noted that if US\$1 Billion was divided equally by 50 countries, each country would have access on average to about US\$ 20 million. The average SSA country has an education budget of around US\$ 1 billion, so this would represent about 2% of annual education spending. Clearly there is a case to focus support to where it is most needed and might have most effect. If the overall gap between what is spent and what is needed was met through external assistance, it would require volumes of external assistance that would create unprecedented levels of dependence (Annex 5). The AEF is not intended to fill gaps in recurrent expenditure but to fund evidenced based policy initiatives and catalytic reforms that focus on underfunded sub-sectors and lead to sustainable financing in a defined time period. This is likely to include STEM, HEST and TVET.
- 3.2.8 The opinion of informants was that the capitalisation level of the AEF should be linked to the goals of the AEF and its funding modalities. Grant giving requires a different approach to loan disbursement. The AEF could be capitalised anywhere between small (less than US\$ 50 million) medium size (US\$ 50-500 Million) or large (US\$ 500 million to more than US\$ 1 billion). Several of the informants were in favour of a small to medium size fund that could demonstrate proof of concept at a lower level of risk than a very large fund. Some argued that a small fund with special interests was the most likely to get initial funding.

- 3.2.9 Respondents distinguished between support for recurrent budgets and investment in development spending for capital projects and infrastructure. Funding from a continental development fund financed by some Africa countries to support recurrent costs in other African countries was thought to have political and practical problems. Funding for development projects that could have mutual benefits was thought to be more likely to attract support, especially if they had regional dimensions and could be seen to benefit more than one country.
- 3.2.10 Informants had many views on the gaps the AEF might fill and the functions to which it could add value. Depending on its success raising funds it was thought that the AEF could make a useful contribution: (i) in a small number of poor countries with large financing gaps, (ii) in a larger number of countries through niche focus on sub-sector of education, and (iii) in most countries through technical assistance support for evidence based policy development. Much less than US\$ 50 million would not support programmes of scale in any but the smallest and poorest countries. US\$ 500 to 1 billion would still need selective targeting.
- 3.2.11 Other key issues raised were: Should the AEF identify a cluster of countries say 5 to 10 in greatest need of additional financing where additional financing could be large enough to be catalytic and transformational but not so large as to create dependence? Should the AEF concentrate funding on supporting countries that have the largest numbers of out-of-school children and the lowest completion rates for secondary school with ambitions limited to progress on key indicators? What should be the minimum size of country programmes that justifies their fixed costs of administration and evaluation?

# **Agency Coordination**

- 3.2.12 Most respondents indicated that an AEF would have to complement rather than compete with other multi-lateral institutions which fund education and development. Some felt the question of coordination with other agencies was premature since the modes of cooperation were impossible to identify in advance of the creation of the AEF. It was suggested that the AEF would be well advised to avoid focusing on areas where there was already extensive financial support available, e.g. basic education, and should concentrate on those which were under-funded and where there was evidence of unmet labour market needs.
- 3.2.13 The AEF would need to meet the requirements of the Paris Declaration on Aid Effectiveness and the Accra Agenda for Action through harmonisation and coordination with other stakeholders. Its grants and loans will interact with different forms of finance available from multilateral and bi-lateral agencies already funding education in Africa and this needs to be planned. The AEF would almost certainly need to sub-contract agents to implement its own programmes unless it was very large scale. It would then need to identify supervising entities and manage their costs. It was pointed out that coordination should be no more difficult than it is currently for the AfDB and the other agencies that have overlapping mandates.

# **Selectivity**

3.2.14 The predominant view was that the AEF should concentrate its activities towards populations and countries that had the poorest educational indicators if it is offering grants and heavily concessional loans. The view was that even if the fund was very large it would not be big

enough to have an impact in all African countries so some focus would be necessary. Since there are already funds that specialise in fragile states and this requires special expertise, it may be that the AEF should start with activity in the poorest states that are not high on indicators of fragility.

- 3.2.15 The opinions favoured an AEF that had a focus on a small number of countries in the first instance. The focus could be further refined if the AEF identified core competencies where it might have a comparative advantage and where there were unmet needs. There was no consensus amongst informants about what sub-sectors might be the most appropriate. This was unsurprising given the range of perspectives of the informants. However, there was some support for several possible thematic emphases that included:
  - STEM and TVET education and training at all levels of the educational system to help provide the skills needed in the labour market and address the issue of youth unemployment.
  - HEST in light of the exploding numbers of students across the continent and the huge amounts of resources being spent by African families for overseas schooling due in part to lack of quality in-country facilities and programmes.
  - Investment in educational quality improvement through teacher training and investment in learning resources to increase low levels of achievement.
  - Innovations in educational finance and fiscal reform focused on facilitating sustainable financing from domestic resources.
- 3.2.16 There was some support also for the idea that the AEF could start as a Technical Cooperation Fund using African expertise to act as a source of disinterested advice and assistance to African governments that had limited capacity in planning and evidence based policy dialogue. This has the attraction of relatively low start-up costs, African ownership and management and low risks. Such a fund could leverage other sources of finance and could also make catalytic inputs to the needs for fiscal reform to close financial gaps. If the AEF were securely financed from African resources, it would have the comparative advantages of regionally accountable programming, insulation from the global politics of aid, and consistent disbursement according to African priorities.
- 3.2.17 Respondents found it difficult to discuss the specificities of eligibility for support until the AEF was established and its form elaborated. It was felt criteria for grants, loans and credit guarantees might be different. There was a consensus that the AEF should focus its resources on the poorest countries with the least capacity. Though this would not exclude regional activities that involve both low income and low middle income countries the feeling was that the poorest with the least domestic resources should be prioritised.
- 3.2.18 Eligibility questions were seen to be linked to size and functions of the AEF. If it were small scale, grant based and technical assistance orientated criteria for eligibility should be simple. Linking eligibility to things like the size of the child population, the proportion of children out of school, and the proportion of households with income below US\$ 2 was thought cumbersome. A judgement of the significance and impact of support to particular interventions might be more important. If the AEF were large scale then detailed criteria are likely to be necessary to justify

disbursement, as is the case with other large scale funds. There was also a view was that loan finance should not be advanced where there was high level of indebtedness.

#### **Innovative Finance**

- 3.2.19 Respondents note that the vast bulk of finance to support education is public and derived from domestic revenue in all but the poorest and most fragile states. They also note that a growing proportion of financing is being provided by households and that this could be inequitable. Several points were made about innovative financing.
- 3.2.20 It was felt that corporate entities could contribute more to educational financing. Corporate responsibility programmes could contribute to an AEF in cash or in kind (e.g. the time of technical staff ad use of facilities and capabilities). Most importantly, they could contribute through ethical approaches to corporate taxation that reflect tax justice and the principle of paying tax in the country where the revenue is generated. Africa loses many billions of dollars each year through tax evasion, transfer pricing, bribery and corruption, and uncollected taxes.
- 3.2.21 Philanthropists were mentioned as a source of support for the AEF and it was noted that the richest twenty people in Africa have assets of more than US\$ 100 billion. The AEF could be substantially funded on an endowment basis by philanthropic capital that provided a core Foundation Fund that was invested to generate income that could be translated into grants and small scale concessional loans.
- 3.2.22 Development bonds were discussed. These have been used on a small sale mostly outside Africa. There was not much enthusiasm for these bonds since they subcontract educational investment programmes to private providers, who have to make financial returns for shareholders who may not be in Africa. It was argued that experience with Public Finance Initiatives also shows these are generally more expensive than direct financing.
- 3.2.23 The general perception was the innovatory financing had yet to demonstrate it is capable of generating reliable sources of additional funding in volume with low transaction costs and equitable reach. As a complementary source of funding for the AEF for specific purposes, such finance would be welcome, but as core funding for the AEF, the most viable option was to encourage contributions to a Trust Fund from both State and non state stakeholders. An increase by 1% in national tax revenue would be more than enough to fund an AEF. This would be new money if it was the result of fiscal reform promoted by the AEF.

# 3.3 Funding the AEF

3.3.1 This section collates the results of analysis of funding issues in relation to feasibility. A working hypothesis is that there are three levels of financing of the AEF itself that are possible. First, there is the high level option of US\$ 1 billion + over three years to be replenished. Second, in the light of falling appetite for aid internationally and observation of recent Fund replenishments, a more realistic initial ambition for a Fund might be of US\$ 250-500 million over three years to finance a start-up. The third option is to seek more modest funding with high levels of catalytic

activity designed not to directly finance gaps but to nudge policy and practice to increase domestic revenue and investment in education since this is the only sustainable way of closing gaps. US\$ 50-million would be sufficient to fund an AEF start up with this ambition.

- 3.3.2 The feasibility of the AEF is linked to the magnitude of the funds under AEF management. A sizeable Fund would justify an institutional presence with its own organisational structure. A small Trust Fund requires a small staff and would need to share financial infrastructure. The ADEA Concept note identifies US\$1 billion as the target capitalisation to be replenished after three years. Larger amounts were identified in earlier documents from ADEA. These are very substantial sums but are nevertheless small in relation to the gaps calculated in this report and by many other sources.
- 3.3.3 Start-up funding for an AEF could take many different forms. The simplest approach is to set up a Trust Fund with an initial endowment of capital, some of which could be in income generating assets. This is preferable to using loans to generate operating capital since these would have a long lead time and have to be serviced with repayments. Grants are preferable to loans for the poorest countries. There are many other possibilities that vary in detail. These would need technical advice and consideration subsequent to a principled decision on how to finance the AEF.
- 3.3.4 A large Fund would have the capacity to finance loans and credit guarantees to enable borrowing that would otherwise not be possible. It would be acting like a development bank and should probably be part of an MDB to minimise its transaction costs and regulatory obligations. A grant giving Trust could be viable at a much smaller scale since its procedures could be much simpler than those for a loan giving development bank. It would have a greater freedom over the things it could finance. Credit guarantees would require financial licenses and regulation.
- 3.3.5 Whatever the funding modality favoured for the AEF, it would need to be associated with a method for replenishment. Most attractive financing methods are the assignment of revenue streams that are recurrent (e.g. a regular binding subscriptions, % of rising income tax, % of VAT or corporate tax, a % of oil revenue, and financial transaction tax etc.). These do not require repeated negotiation and have less volatility than ad hoc arrangements.
- 3.3.6 Two well-known initiatives are relevant to AEF funding. There are the GET fund in Ghana and the Nigerian Tertiary Education Trust Fund<sup>5</sup>. These two funds generate substantial revenue n a recurrent basis from VAT on the one hand and oil revenues on the other, and are generally thought successful. This kind of "recurrent endowment" is well suited to financing an AEF and could be used as a reliable way of replenishing the AEF on an annual basis without protracted negotiations.
- 3.3.7 The AEF could be integrated into the normal process of MDB replenishment. This means that the AEF would establish a budgetary position within the host institution that is part of normal operations. In addition, if it proves possible to mobilise MDB revenue streams to finance borrowing, the resources could be used to support the AEF. The choice is that of the institutions involved.

<sup>&</sup>lt;sup>5</sup> The GET fund and Nigeria Tertiary Education Fund are described in more detail in the Main Report.

- 3.3.8 The AEF could benefit from efforts to leverage the resources of MDBs by the ICFGEO. If this succeeds in increased lending capacity of the AfDB as a result of portfolio insurance that leverages loans and grants from sovereign and non-sovereign sources, then the benefit could be used to partly finance the AEF. In general, if there is capacity to leverage more resources from African institutions, the benefits should flow back through investment in African institutions.
- 3.3.9 The AEF has attracted commitments from the highest political levels as noted in Chapter 1. The goals of the AEF imply that Africa's development must be endogenously driven. The High Five Goals of the AfDB electrification, food security, industrialisation, integration, and quality of life cannot be separated from investment in education and ownership by Africans. The first four depend on investments in human capital that allow systems of power generation to be established and maintained, agricultural productivity to increase, process and product innovation to drive industrialisation, and infrastructure to be built and utilised. The last High Five is quality of life. Education is part of the definition of the quality of life and is part of the meaning of development.
- 3.3.10 Financing educational development from African sources has many advantages. It responds to the ambition for the fund to have an African identity and location, and accountability to those it seeks to serve. It challenges individuals who believe in Africa's development to invest in it themselves, rather than seek subsidy from sources outside the continent who may have mixed motives. It invites African governments to use the benefits of their good governance and the growth in tax revenues they are experiencing to invest in socially progressive public goods that markets typically fail to finance.
- 3.3.11 If the AEF is funded largely from African resources after it is established, it would not be "fishing in the same pond" as development partners seeking bilateral and multilateral funding for education from outside Africa. If the AEF were funded from tax revenue, replenishment would not be an issue and the funds would be domestic, not from a development partner. If pension fund assets were mobilised efficiently to generate investments within Africa rather than overseas then large amounts of capital could be made available. A 0.1% improvement in domestic tax collection across Africa would easily finance an AEF of scale. Imaginative structuring of contributions could maintain a link between national tax revenue and benefits from AEF investments to promote regional integration and efficiency gains rather than national autarchy.
- 3.3.12 Africa's revenue raising systems are modernising. This is slowly transforming the landscape of educational financing and the "gaps" that exist between what is currently financed and what is needed to achieve desired goals. Since independence, many African countries have accepted large amounts of external finance in the form of aid and concessionary loans. Aid flows appear to have peaked in the early 1990s. Although the volume of aid has continued to grow, it has fallen as a proportion of GDP as most African countries have experienced substantial economic growth. Aid to Africa was greater than tax receipts from 1986 to 1995. Since then, it has fallen relative to GDP and tax revenues are now twice the value of aid. This trend is likely to continue with aid shrinking and tax revenues growing. This is of course what is supposed to happen when countries develop and when aid programmes are effective.
- 3.3.13 LICs and LMICs in Africa collect most revenue in indirect taxes. Direct taxes on income, property and assets account for about 31% of revenue in Africa compared to 55% in the OECD. As

countries develop and modern sectors grow, direct taxes will become a larger share of revenue in Africa. Taxes will also become more difficult to avoid with better biometric identification and electronic transfers and tracking of transactions.

- 3.3.14 The number of African countries that can borrow on the commercial markets has grown rapidly. These "Fiscal States" have the capacity to borrow to invest and grow without reference to aid and its conditionalities provided they do so responsibly. Twice as many African countries took Eurobonds in 2015 as did in 2004. They could have made more use of the resources of Africa currently held in Pension Funds (at least US\$ 334 billion) and Sovereign Wealth Funds (at least US\$ 164 billion). African governments can and will become more effective at converting tax legislation into revenue streams with lower rates of avoidance and higher capture rates. Greater budget transparency is part of the solution and could enhance education spending (IBP 2017). Corporate tax evasion is variously estimated at US\$ 50 billion to US\$ 100 billion a year as small proportion of which would fund the AEF.
- 3.3.15 Thus in Africa tax, not aid, is now the dominant source of public finance in most countries and this will become more and more so in the future. Growing revenue from individuals appears to have been coming from households in the middle of the income distribution and from flat rate indirect taxes on everyone like VAT. The wealthy in Africa in the top quintile of households contribute less to the revenue base than they do in the rest of the world. There is also evidence that corporate taxation often fails to ensure that taxes are paid in the countries where profits are made. Fixing these revenue generation issues takes precedence over more aid that cannot be used to support gaps in revenue and recurrent expenditure. The AEF could contribute to understanding the issues and to policy reform that could lead to revenue gains greater than its costs.
- 3.3.16 This means that most Africa governments can begin to finance their own investment programmes in education and take back control of their development agenda if they make appropriate allocative choices. The problem of gaps in educational finance is shifting from absolute shortages of domestic revenue, to problems of unbalanced allocation, inefficient mobilisation, and poor conversion of inputs and assets into outcomes. This is where an AEF can add value. Africa can finance an AEF from its own resources with catalytic assistance from development partners sympathetic to its aims. The AEF can promote fiscal reforms and increased efficiency and effectiveness. This would ensure that the benefits of economic growth were fed into educational investment to develop sustainable financing for African education systems that does not depend on external grants and loans.
- 3.3.17 If the AEF were to require US\$ 1 billion to be replenished every three years, this is equivalent to about 0.01% of Africa's annual GDP. It is about 0.3% of the GDP of each of the seven largest economies. It is about 0.1% of all domestic tax revenue. It is a bit less than 0.4 % of all public education budgets. This is also less than 1% of annual spending on defence in Africa. A small peace dividend from reduced military expenditure that ensured that there were more teachers than soldiers could finance the AEF. This would be a large fund compared to many others and bigger than the GPE. It is clear that the AEF could be financed from domestic resources across Africa if the political will exists to do so.

3.3.18 The proposed AEF can have secure long term funding sourced from Africa if there is sufficient political will. It can then be African owned and African managed, and driven by the development agendas of African member States. This configuration does not preclude the AEF from accepting support from bilateral and multilateral sources outside Africa, especially during a star-up period. It just means that such partners should be in the minority and they should agree to share the ambition to support a developmental pathway designed, developed and implemented by Africans. A sizeable AEF would cost a tiny proportion of Africa's GDP so the question is not whether it can be afforded but whether Africa wants to commit its resources to this innovative Fund.

# 3.4 Risks and Mitigation Measures

- 3.4.1 Seven risks are identified from documents, discussions with ADEA and AfDB, and interviews with key informants. Strategies to mitigate these risks are indicated. All risks can be managed.
- 3.4.2 First, there is a risk that AEF will not be able to raise sufficient funding for a credible start up. The amount needed to start an AEF depends on the level of ambition chosen and the likelihood of raising start-up capital. If the AEF focussed on targeted technical assistance drawing on African expertise, as little as US\$ 10 million might be enough to establish a small scale facility. If the AEF is to fund studies and proof of concept interventions, then US\$ 50million or more is a realistic ambition. To support large scale interventions in a small number of countries would need considerably more resources in the 500US\$ million to 1 billion US\$ range.

**Mitigation:** These risks can be reduced by: (i) seeking a smaller initial capitalisation; (ii) phasing start up to match financial resources available; (iii) reaching agreement to initiate the AEF in a subset of 5-10 countries which already have regional collaboration agreements.

- 3.4.3 Second, there is a risk that the AEF will not be able to establish a unique identity that differentiates it from other sources of support for Africa Educational Development. If the AEF replicates existing structures and facilities it will not have a strong case to attract new funding.
- **Mitigation:** The identity of the AEF must come from an Africa perspective on its purposes. This could be achieved by: (i) convening a meeting of stakeholders with this purpose; (ii) inviting a competition of ideas and proposals to a consortium of potential funders; (iii) inviting a sub-set of AU countries to demonstrate proof of concept on a small scale.
- 3.4.4 Third, there is a risk that fund-raising for the AEF could compete with other large scale initiatives seeking to enhance the financial resources available for education in Africa. Financial gaps are so large that there is plenty of overhead on the demand side to accommodate many development partners with resources. If the AEF is focused on generating resources from within Africa, this may be less of a problem than if it seeks large scale external financing.

**Mitigation:** Existing international funds are not financed predominantly from African capital or revenue streams. The risk of direct competition for funding occurs if exogenous funds seek contributions from African resources. Competition can be minimised and complementarity encouraged if (i) African sources of finance are directed towards the AEF; (ii) international funds are encouraged to bring new money to Africa rather than raise money in Africa; (iii) the AEF focuses on areas not well served by existing multilateral and bilateral finance.

3.4.5 Fourth, there is a risk that it will not be possible to reach agreement on governance and the location(s) of the AEF. Locational issues may be simplified if the AEF is located where there are existing structures and established loan and grant giving infrastructure.

**Mitigation:** The consultation has not identified a wide range of options for the location of the AEF. The AfDB is the most obvious location to host the fund. If there are alternatives not mentioned by informants, a competition could be held for the award of the hosting of the AEF and this would lessen the risk of failing to reach consensus. Adopting an existing form of governance in a multi-lateral institution such as the AfDB will reduce this risk.

3.4.6 Fifth, there is a risk that the AEF will struggle to form a productive relationship with other development agencies. It will be critical to ensure that the AEF has the support and assistance of cognate development partners during its development and can demonstrate complementarity.

**Mitigation:** This risk is low providing (i) major development partners are invited to support the development of the AEF; (ii) it is clear where the African leadership of the AEF is located; (iii) the AEF does not seek majority funding from outside Africa and development partners do not raise money for their funds in Africa.

3.4.7 Sixth, there is a risk that an initial fund to capitalise the AEF will not be replenished on a regular basis. This problem affects all Trust Funds that disburse grants rather than loans unless they are large enough to operate on the basis of an endowment or similar arrangement.

**Mitigation:** This risk can be reduced by: (i) establishing the extent of sponsors long term commitment; (ii) mobilising sources of funding which provide a stream of income rather than a one off replenishment (e.g. a proportion of growing tax revenue, a proportion of VAT or natural resource revenues, tourist taxes etc.); (iii) linking the AEF to an endowment large enough to support its disbursements.

3.4.8 Seventh, there is a risk that the largest and richest African countries with the most resources do not buy in to the AEF and make it unlikely that the AEF can be African funded and African owned

**Mitigation:** The AEF would benefit from the commitment and leadership of the largest and richest countries. This could be mobilised by: (i) a strong case for the AEF emphasising its contribution to regional and Pan-African development; (ii) identifying synergies with existing successful Pan Africa initiatives; (iii) developing consensus in the AU that Africa should increasingly fund its own development and reduce its dependence on aid and on risky borrowing.

# 3.5 Matrix of Possibilities

- 3.5.1 The main options for the AEF can be located in a matrix of possibilities (Annex 6). This is structured around the themes of this study. The matrix profiles possible configurations of the AEF, identifies options for funding, size, location, selectivity and eligibility, and innovative finance. Risks and their mitigation have been discussed above. The main report discusses the strengths and weaknesses of the various options.
- 3.5.2 These possibilities determine the feasibility of the AEF. Each is associated with different strengths and weaknesses that need to be assessed as the AEF is developed. The community of interest that is proposing the AEF must now begin to make decisions as to what kind of AEF it

wants. The costs and the sources and magnitude of funding depend on this. So do decisions on institutional location, selectivity, eligibility and innovative financing.

#### CHAPTER 4: CONCLUSION AND RECOMMENDATIONS

#### 4.1 Conclusion

- 4.1.1 This study reaches the conclusion that the establishment of an AEF is feasible. The evidence presented and analysed in depth in the main report leads to clear conclusions that there are many unsatisfied needs for educational financing in Africa, existing funds cannot meet all the needs, and there is a growing political will to support the development of an African funding institution located in Africa. This would have many comparative advantages including African ownership and accountability within the continent, fund development and management by African staff embedded in national contexts, responsiveness to African rather than global educational priorities, independence from the vagaries of volatile and unpredictable finance from international donors with uncertain conditionalities, ability to earmark funds for specific purposes to meet African needs, and capacity building and deployment of African technical assistance capabilities.
- 4.1.2 The AEF is long overdue more than 60 years after the independence of most African states. The opportunity exists to demonstrate that an Africa-centric approach that mobilises domestic and international funding could address the limitations of the existing systems for investment in educational development through grants, loans and credit guarantees.
- 4.1.3 This report asked seven questions about the AEF of a wide range of stakeholders and developed an extensive analysis of the challenges for educational finance in Africa. This report concludes that all these questions have answers that indicate that the AEF should be established. In brief:
  - An AEF is feasible. It has strong support from potential stakeholders and beneficiaries; there are many unmet needs for educational investment across Africa; and there are new opportunities for domestic resource mobilization and fiscal reform to support sustainable educational development and reduce aid dependence.
  - The AEF can be funded from a variety of sources including member subscriptions, inclusion in an enhanced AfDB funding cycle, contributions from other MDBs, fiscal reforms for new revenue collection, more efficient collection of existing taxes, corporate tax reform, philanthropy, greater use of levies and taxes on natural resources, mobilisation of Africa's private capital in pension funds and elsewhere, and sequestration of proceeds of crime and tax evasion. Some or all of the other sources of revenue could be ring-fenced and attributed to funding the AEF through multi-lateral agreements of interested governments.
  - Tax revenues in Africa will rise as a result of real economic growth and more efficient tax collection. A "growth dividend" derived from earmarking a small proportion of the benefits of revenue growth could be used to finance the AEF.
  - The AEF should benefit from efforts to replenish global funds that work predominantly in Africa and from efforts to leverage the resources of Multi-lateral Development Banks including the AfDB by international initiatives on finance. Funds

- raised from Africa should be used to benefit African institutions and contribute to their financial sustainability.
- If the AEF were to require US\$ 1 billion to be replenished every three years this is equivalent to about 0.01% of Africa's annual GDP. It is about 0.3% of the GDP of each of the seven largest economies. It is about 0.1% of all domestic tax revenue. It is a bit less than 0.4 % of all public education budgets. This is also less than 1% of annual spending on defence in Africa.
- The AEF could give grants, concessional loans or provide loan guarantees. A Trust Fund giving grants is much simpler to establish than a lending fund and more relevant to the poorest countries. A trust fund needs capitalizing and periodic replenishment; a loan fund could become self-sustaining from interest payments over time but would need initial capitalization. Member states need to decide which option suits their purposes.
- The AEF is a development fund. It should favour grants and concessional loans that respond to need and lack of ability to generate domestic resources. It should focus support on the poorer African countries and the poorest populations. It might also support innovations in higher income countries that have regional benefits.
- The most attractive location for the AEF is for it to be hosted by the AfDB. This is consistent with African location and ownership, and would minimize start up and transaction costs associated with a new funding institution. Other options are conceivable but were not favoured by most of the respondents consulted. Other locations and more decentralized models for the AEF should be explored if they can show local ownership, accountability and mobilisation of resources.
- The financing gaps for education in Africa are very large and no Fund could fill the gap between what is currently provided and what is needed. African countries need to allocate 6% of GDP to education to achieve their goals. However, 48% of countries in Africa spend less than 4% of GDP on education and only 22% spend more than 6% including aid. About 43% of countries allocate less than 15% of government budgets to education and 26% allocate more than 20%. To reach or exceed 6% of GDP would cost at least another US\$ 15.5 Billion per year for the LICs and US\$ 26 Billion for the LMICs. Most of the additional cost would be in expanded lower and upper secondary school, and at tertiary level. The additional cost would be much greater for the LMICs than the LICs.
- The AEF could be established as a small fund (less the US\$ 50 million), a medium fund (less than US\$ 500 million), or a large fund (more than US\$ 500 million). Its reach and possible functions depend on its magnitude and replenishment methods. A choice needs to be made by stakeholders and a technical development group established to develop detailed plans for each option.
- Large funds have the scope to give grants and concessional loans, and fill finance gaps. They can support national projects owned and managed by Africans and regional initiatives that disseminate better practice at system level.
- Small funds should concentrate on technical assistance and research and development of innovations. Modest investments can have a high leverage on changes in effectiveness and increases inefficiency if they make use of evidence based approaches to policy and practice. Small amounts invested in fiscal reforms can be very cost effective in improving domestic revenue flows and the sustainable financing of education.

- The AEF should start on a scale consistent with realistic goals for initial capitalization. This is likely to be in the range of US\$ 50 million to U\$ 250 million depending on the willingness of member states to commit resources. The proposed Fund Raising Group will be tasked with seeking the necessary funding.
- A grant giving Trust Fund is much simpler to establish and administer than a lending fund, quicker to start up, and more relevant to the poorest countries. It needs periodic replenishment. A Loan Fund needs larger capitalization but could become self-financing in the medium term. Its loans generate debt with the risk of default.
- The AEF should coordinate with other sources of multilateral and bilateral financing for education to avoid duplication and add value. One aspect of this coordination will be for Partners to agree on thematic priorities for the AEF. These could include STEM and HEST and other areas of critical under investment. The AEF will be funded from African sources with contributions from international donors who share its ambitions. It should be no more difficult for the AEF to resolve issues of coordination than it is for the existing institutions that finance education in Africa.
- The AEF should be open to all African countries. However, it will need to be selective especially in a startup period since it cannot work across all countries at the outset. It therefore needs to make strategic choices about which countries might be founding members, which sub-sectors it should invest in, and what level of activity it could sustain.
- Innovative sources of finance could contribute to the funding of the AEF. There are many possible sources that include development bonds, debt rescheduling, philanthropic pledges, hypothecated taxes, corporate tax reforms, and general fiscal reforms. Most funding for the AEF should come from streams of revenue rather than ad hoc replenishments. The Ghana GET fund and Nigeria's TET fund are examples of what is possible. The AEF should welcome support from any source that is appropriate and does not generate unsustainable debt.
- The proposed AEF carries with it risks that can all be mitigated. These are risks of getting the full support of governments, limited initial funding, failure to replenish, lack of agreement on location, slow development of programmes for grants and loans, and difficulty in establishing its African identity.

# 4.2 Recommendations

- 4.2.1 This study should now be shared with potential owners and beneficiaries of the fund including the AU, Governments, RECs, Regional Development Banks, the IsDB and the Government of Japan, the DBSA and EADB, and key private sector stakeholders. One objective is to prepare a submission for the AU Heads of State Summit (July 2018).
- 4.2.2 The next steps in establishing and AEF will require formation of a *Technical Task Force* (TTF) with an appropriate budget to make a specific proposal for the funding, location, and modus operandi of the AEF leading to a detailed business case and strategic advocacy. The findings of this feasibility study provide a sound basis for developing Terms of Reference for the TTF.

- 4.2.3 In parallel a *professional Fund Raising Group (FRG)* is needed to start work on the initial capitalisation and mechanisms for replenishment of the AEF. Terms of Reference will be needed that reflect the findings of this feasibility study.
- 4.2.4 An *AEF Development Committee* (AEFDC) needs to be established with representation of key stakeholders. It should be tasked to take forward the AEF proposal under the leadership of a high profile African professional Chief Executive Officer.
- 4.2.5 Specific recommendations of the steps that need to be taken to develop the AEF so it can evolve from an idea into an institution attached. Annex 6 presents a Matrix of Possibilities related to the key issues. Annex 7 provides a road map of short, medium and long term actions by AfDB, ADEA, the AU and Governments.
- 4.2.6 Now is the time to translate the rhetoric of African endogenous development into real commitment and actions and transcend earlier failed attempts to create a pan-African educational investment fund. More than anything else the AEF will need the full commitment of African member states who will be the owners of the AEF. They will be both contributors to and beneficiaries of the AEF. They will need to agree on a vigorous, high level leadership of unimpeachable integrity, and the appointment of a founding Chief Executive Officer who can inspire commitment, create organisational structures, and embed institutional values in a new Fund for Africa that is pro-active, pro-poor and able to translate development dreams into educational realities.

#### **ANNEXES**

# **Annex 1: AEF Concept Note**

# **ADEA**

# CONCEPT NOTE (February 2017) ESTABLISHMENT OF AN AFRICAN EDUCATION FUND (AEF)

#### 1.0 Introduction and Background

The United Nations 2030 Agenda for Sustainable Development is a framework for transforming the world, including Africa, by 2030. Its Sustainable Development Goal (SDG) No. 4 focuses on education and stresses the criticality of ensuring inclusive and equitable quality education and promotion of lifelong learning opportunities for all. Africa's Agenda 2063 is based on the aspirations of the continent, which include, among others, a prosperous Africa focusing on inclusive growth and sustainable development. It aims at repositioning and revitalizing education for sustainable development and structural transformation of Africa. Closely linked to Africa's Agenda 2063 is the Continental Education Strategy for Africa 2016 – 2025 (CESA 16-25). Like the ADEA Strategic Policy Framework of 2013, it seeks to achieve a paradigm shift which will guarantee the establishment of a qualitative system of education and training that can "provide the African continent with efficient human resources adapted to African core values and therefore capable of achieving the vision and ambitions of the African Union." Explicit in the global and continental frameworks is the recognition that education is associated with many development outcomes and there is a direct link between improving human capital and achieving sustainable development of countries.

With adequate and strategic investment in education and skills development, African countries can change the status quo, accelerate the pace of catching up with the developed countries and be able to compete in an increasingly technology and knowledge-based world where skills have become the "global currency of the 21st century". The challenge is how they can finance the enormous yet necessary change in education and training systems given the competing needs of other development sectors and dwindling support from development cooperation partners. This concept note proposes an African Education Fund.

#### 2. Rationale for African Education Fund

The post-2015 education agenda would require "innovative, increased and well-targeted financing and efficient implementation arrangements. There must be a clear, renewed commitment by governments to provide adequate and equitable financing to educational priorities, and by all donors, established and new, to provide additional support" (source: UNESCO). There are several reasons why setting up an African Education Fund should be a priority of African Ministers.

**2.1 Dwindling Financial Support:** Emerging priorities in other development sectors are competing with education and also compelling countries to give it less attention than it actually deserves. Unfortunately, education aid has been on the decline. Development cooperation partners are shifting their emphasis from education to other emerging development priorities. According to Global Partnership for Education

- (GPE), financial constraints continue to hamper education progress in many developing countries because they do not have sufficient budget resources to provide a full cycle of quality education.
- **2.2 Population Growth:** In projections to 2030, the African population is expected to peak at 1.6 billion from 1.2 billion in 2015 which would represent 19% of the world's population of 8.5 billion (United Nations: 2015). Of the current population, 41.5 percent is under the age of 15. This huge youthful population can be a "demographic dividend" only if it is provided with quality education and skills.
- **2.3 Limited absorptive capacity:** The expansion of access to primary education has resulted in growing demand for secondary and tertiary education which has been difficult to meet. In spite of the growth in tertiary institutions only 6 percent of young people in sub-Saharan Africa are enrolled in higher education institutions compared to the global average of 26 percent (AAI: 2015). The consequence is that they are unable to acquire critical skills and knowledge to seize economic opportunities and find decent jobs.
- **2.4 Economic Growth and Capacity:** Economic growth has been impressive in Africa in the past decade. Its sustainability and structural transformation from primary producers requires capacity. Capacity comes from quality education and training, particularly in science and technology. The 2016 ICT Ministerial Forum recommended that: African governments should integrate digital technology in all vocational and technical skills development programmes; and accelerate the use of ICT to offer each student an equal opportunity to access quality education. The implementation of such programs costs money.
- **2.5** The Unfinished Business: Although efforts made by African countries to achieve the Millennium Development Goals (MDGs) and Education for All (EFA) goals (especially on access) have produced commendable outcomes it is still an unfinished business which has been rolled over into the post-2015 education agenda. Despite progress in access, fundamental challenges remain and they include lack of teachers (number and quality) and poor infrastructure; inequality in access and career paths; low quality of educational/learning outcomes; outmoded teaching practices; and lack of teaching aids including ICT
- **2.6 Existing Education Funds:** Various education funds currently exist which finance education for specific groups. For instance, the African Child Trust works in a number of African countries to provide education to disadvantaged children and orphans so that they achieve their full potential. The Norwegian Education Trust Fund for Africa (NETF) finances education sector development and reform programs with a view to putting African education systems on a path towards good quality basic education for all. The Africa Educational Trust (AET) supports African students, especially exiles and refugees. The South African Educational Development Trust seeks to promote the importance of education and development of individual academic excellence among all South African youth. The Zawadi Africa Education Fund provides scholarships to academically gifted girls from disadvantaged backgrounds in Africa to enable them to pursue higher education in designated countries.

A common denominator of these trust funds is that they are not continental in orientation and do not focus on the whole spectrum of education transformation. They operate in a few countries, focus on one segment of the population (e.g. girls or marginalized women) or address one educational challenge (e.g. basic education). The proposed African Education Fund will be more comprehensive and inclusive in funding education development and transformation for the whole continent. It will however, be complementary to and supportive of existing funds. More importantly, it is a fund that is initiated, and will be designed, led and managed by Africans for African education and training systems. The objective of the African Education Fund is to provide a solid and sustainable financial resource base to support African governments in the implementation of the education component of the Global Agenda 2030 and Africa's Agenda 2063. Education is not a sprint; it requires long term efforts and finance to achieve the desired outcomes. Challenges in education in Africa are many, especially with growing youth population.

## 3. Operationalizing African Education Fund

Establishing the African Education Fund provokes a number of questions that call for hard thinking. How and who will mobilize financial resources for the Fund? Who is expected to contribute to the AEF? How much is required by 2030 or 2063 to meet the key needs of education in Africa? Who will manage the fund and allocate the resources? Will it be seen as competing with similar global funding mechanisms and initiatives? What is the rationale for setting up such a Fund and is it compelling enough? How do we ensure that the resources allocated are managed with transparency and accountability? How will the sustainability of the Fund be assured? How often will the Fund be replenished?

There is a need to (i) identify the top education priorities in African countries and what it would cost to meet them in the post-2015 agenda; (ii) examine budgetary allocation to education in relation to other development sectors by African governments; (iii) examine changing priorities of development cooperation partners and the role of the private sector; (iv) develop a strategy for ensuring accountability in managing financial resources allocated to education; and (v) develop strategies for engaging the business community, particularly multinational corporations. Furthermore, periodic replenishment of the Fund (perhaps every three years) is imperative to ensure its sustainability. Each replenishment will be targeted at specific education development outcomes.

It is proposed that African Ministers of Education and Finance should support the establishment of an African Education Fund (AEF). The financiers will include African governments, private sector organizations, foreign governments, African Diaspora, philanthropists, non-governmental organizations, and foundations who are interested in the education of the African child and youth. The target amount for the Fund would be one billion US dollars. The AEF will be devoted to education and skills development, research and technical assistance. It would be used for education development in African countries: support to basic skills programs for girls and women, teacher development programs, higher education; promotion of youth training, entrepreneurship and employability; TVET, STEM, etc.

The AEF could be managed by the African Development Bank Group (AfDB), or a similar reputable entity with the oversight of a Board of Trustees made up of distinguished personalities with integrity and a track record of performance and effectiveness. Furthermore, pay for results, transparency and accountability are some of the criteria that could be used for releasing funds to beneficiaries.

## 4. Expected Outcomes

A pertinent question is: what outcomes will the Fund produce in education for the continent with the resources? The global and continental frameworks provide a road map for education within certain time frames. The Fund will finance programs and projects which have specific objectives and targets that are closely linked to the frameworks. Priority sub-sectors in education would be identified, targets would be set and they would be allocated necessary resources. The priorities must resonate with the realities of the African education. All programs and projects will be monitored and evaluated to determine their qualitative and quantitative outcomes.

#### 5. Conclusion

There is no gainsaying the fact that implementing the education component of the 2030 Global Agenda and Africa's Agenda 2063 would require enormous financial resources throughout the respective implementation periods. The implementation of the frameworks is designed to transform the world. Change, reform or transformation involves costs. Maintaining the status quo is even more expensive and yet less productive of the desired outcomes in the long run. Appropriate education and training systems

are critical to and typically intertwine with other development sectors. Any national development effort that ignores or relegates education to the background unwittingly jeopardizes the attainment of sustainable development. At the forthcoming Triennale, it is expected that African member countries would endorse the establishment of the African Education Fund as a major thrust in financing education on the continent. References § African Union Commission (2015) Agenda 2063 – The Africa we want § African Union Commission (2016), Continental Education Strategy for Africa (CESA) 2016-2025 § UNESCO and UNICEF, (2013). Education, a priority in the post-2015 development agenda: Report of the Global Thematic Consultation on Education in the Post-2015 Development Agenda. § The Africa-America Institute, (2015). State of Education Report in Africa 2015. § United Nations (2015): World Population Prospects. § Global Partnership for Education (GPE). Replenishing our Financial Resources.

# Annex 2: Summary of the reasons for creating the AEF according to ADEA

<b>Reasons</b> Dwindling Financial Support	<b>Description</b> Competing emerging priorities in other development sectors; decline in education aid; shifting priorities of development cooperation partners; insufficient budget resources.
Population Growth	By 2030, the African population is expected to peak at 1.6 billion from 1.2 billion in 2015 (represent 19% of the world's population of 8.5 billion). Of the current population, 41.5% is under the age of 15.
Limited absorptive capacity	The expansion of access to primary education has resulted in growing demand for secondary and tertiary education which has been hard to meet. In spite of the growth in tertiary institutions only 6% of young people in sub-Saharan Africa are enrolled in higher education institutions compared to the global average of 26%.
Economic Growth and Capacity	Economic growth has been impressive in Africa in the past decade. Its sustainability and structural transformation from primary producers requires capacity. Capacity comes from quality education and training, particularly in science and technology and costs money.
The Unfinished Business	Education for All (EFA) goals are still unfinished business rolled over into the post-2015 education agenda. Despite progress in access, fundamental challenges remain and they include lack of teachers (number and quality) and poor infrastructure; inequality in access and career paths; low quality of educational/learning outcomes; outmoded teaching practices; and lack of teaching aids including ICT.
Existing Education Funds	Existing international funds are not comprehensive and inclusive in funding education development and transformation for the whole continent; they are not continental in orientation and do not focus on the whole spectrum of education transformation. They operate on scale in a few countries, focus on one segment of the population (e.g. girls or marginalized women) or address one educational challenge (e.g. basic education). Ownership of funds is distant from the African continent and the institutions are located elsewhere. The proposed African Education Fund will be different and will be embedded in the countries it seeks to serve.

Source: ADEA 2017

## **Annex 3: Data Collection Methods**

**Study Questions** 

The framework for this feasibility study was provided by AfDB and ADEA. After discussion the feasibility study was organized around seven questions. These are:

- How could the AEF be funded and how should it be replenished?
- What are the existing financial gaps and what magnitude of resources are needed?
- How will the fund coordinate with other global funding mechanisms, where will it be located and how will it be managed?
- Should the AEF selectively focus its support on specific sub-sectors?
- What should be the eligibility criteria for support: through grants, loans, credits, and technical assistance?
- How can the AEF benefit from innovative sources of finance located in and outside Africa?
- What are the risks that need to be mitigated if the AEF is to develop?

#### **Data Collection**

A sample of over 70 stakeholders was identified by ADEA and the AfDB across the African continent and in OECD development partner countries. This included officers from Ministries of Education, former and current ADEA Executive Committee Chairs as well as all its former Executive Secretaries; representatives of Development and Cooperation Agencies, members of the ADEA steering committee; representatives of the African Union Commission (AUC) Department of Human Resources, Science and Technology (HRST); representatives of Sub-Regional African Organizations including major Regional Economic Communities (RECs) and other key stakeholders from different backgrounds. The sample was non-random and designed to yield the most insight.

First, a comprehensive literature review and analysis of available data and documents was undertaken and developed over the length of the study. This was informed by the seven themes identified from the TOR. Data sources included published analyses, education plans, policy documents, global funding initiatives, donors' reports, professional journals and evaluations of aid.

Second, a survey questionnaire was built around the seven themes mentioned earlier to collect quantitative data for the study. The instrument is a Likert type forced scale instrument that was piloted tested on a small scale in November 2017, and administered to a non-random sample of seventy (70) key ADEA stakeholders comprising representatives of ministries of education, finance, development partners, civil society organizations, regional and sub-regional organizations and institutions of higher education in November and December 2017. The survey questionnaire yielded a return rate of 63 percent, a high proportion given the constraints and administrative delays. Descriptive statistics were produced relating to the number of respondents agreeing, strongly agreeing, disagreeing or strongly disagreeing with the propositions.

Third, an interview guide and a focus group protocol were developed to collect qualitative data from an opportunistic sample of informants in twelve countries. The countries were Botswana, Burkina Faso, Central African Republic, Côte d'Ivoire, Ethiopia, Gabon, Ghana, Morocco, Nigeria, Senegal, South Africa and Uganda. The interviews were conducted face to face with a few exceptions which had to take place telephonically. Focus groups that brought together forty stakeholders were also conducted in CAR,

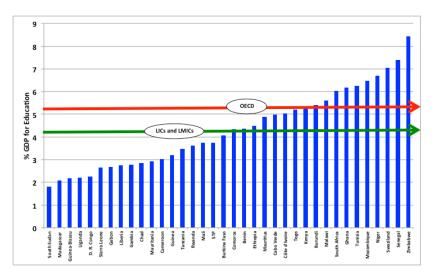
Gabon, Ghana, Morocco and Nigeria. Interview and focus group data was recorded in contemporaneous notes, content analysed and clustered into narrative forms. The interview guide was derived from the questionnaire. Its purpose was to collect qualitative data from the same sample of informants as the questionnaire organised by the seven thematic questions of the feasibility study each of which was linked to a series of supplementary questions.

Fourth, in parallel with this data collection, large scale date sets were constructed with enrolment participation and financial data for all African countries using data from the UNESCO Institute of Statistics and other national and international sources. These data sets were compiled, cleaned, checked and formatted to make detailed analysis possible. The data analysis used descriptive statistics to undertake macro analyses across the data set and identify in detail educational financing gaps across the continent. Country level data were used to estimate current costs of the school system country by country and project these forward to establish the gaps between current spending and likely demand, given specified levels of participation in the future.

# Annex 4: Levels of Commitment and Financing Gaps

African countries have different levels of commitment to financing education. This partly determines the size of the funding gaps that are generated by goal driven policy linked to the SDGs. Public expenditure on education as a % of GDP varies widely across the countries in the data set as figure 1 shows.

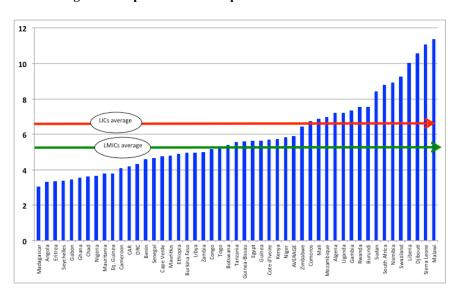
## • Figure 1 Proportion of GDP spent on Education



The lowest commitments are in South Sudan, Madagascar, Guinea-Bissau, Uganda and the Congo with 20% or less. The greatest allocations are in Zimbabwe, Senegal, Swaziland, Niger, Mozambique, Tunisia and Ghana. The overall allocation does not indicate which sub-sectors are most heavily financed. OECD countries tend to allocate more to education as a percent of GDP than do LICs and LMICs. A low allocation to education as a proportion of GDP indicates lack of political will. However a high allocation may not be balanced and equitable and may direct more public spending to the richest households.

Governments appear to spend more on health than education (Figure 2). The average % of GDP allocated by LMICs I SSA is about 5.2% and for LICs 6.2% of GDP.

### • Figure 2 Proportion of GDP spent on Health in LICs and LMICs



The AEF will have to consider what approach it has to countries that allocate a low or high proportion of GDP to education. It will also have to consider how resources are allocated to other sectors e.g. health. Where the allocation to education is small it may indicate a lack of political will which will not be resolved by external assistance. It may be the result of other constraints and priorities on the economy. If the amount allocated is high this may be an indicator that more assistance is not wise especially if it leads to increased debt.

The level of commitment in relation to GDP must be seen as complemented by the proportion of government expenditure allocated to education. This varies across Africa as shown below in figure 3.

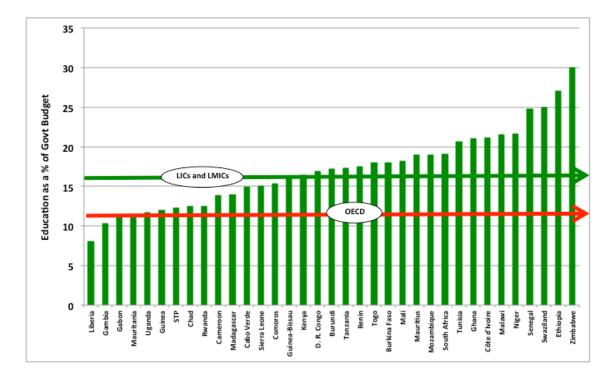


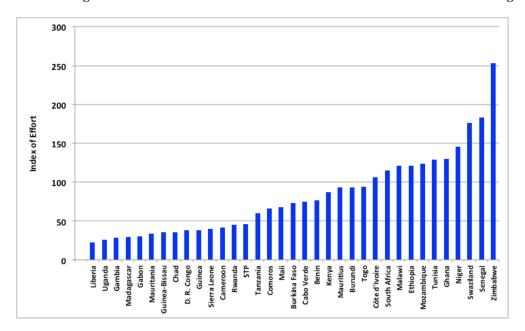
Figure 3 Proportion of Government Budget Allocated to Education

Liberia, the Gambia, Gabon, Mauritania, Uganda, Guinea, STP, Chad and Rwanda all allocate 11% or less of their spending to education. In contrast Zimbabwe, Ethiopia, Swaziland and Senegal allocate close to 25% of their public budgets to education. Some of the countries that have low allocations receive a lot of external finance already. So also do some with high allocations. OECD countries spend less as a proportion of their government budgets than do LICs and LMICs. This is partly because they have experienced a demographic dividend.

The AEF needs to take a view as to whether low allocations are the result of substitution. Governments may spend least where aid is most generous. Or whether aid is itself responsible for high level of education budgeting. There will be many cases where more assistance is warranted but this can only be established on a case by case basis.

If an *index of effort* is constructed by multiplying the percentage of GDP allocated to education by the proportion of the government budget allocated, the result is that there appear to be three groups of countries: those scoring below 50 on the index, those between 50 and 150, and those above 150. The average score for LICs is 67, for LMICs 88 suggesting that as national income increases, more is allocated to education. This is perfectly illustrated in figure 4 below.

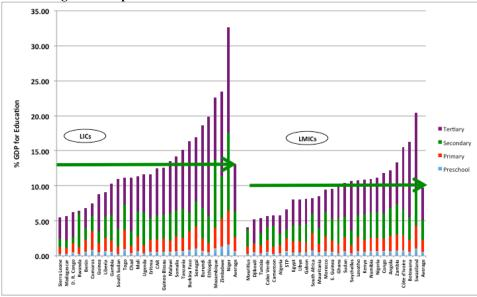
### Figure 4 Index of Effort - %GDP to Education x Education as % Public Budget



There is a strong correlation between governments that make a high allocation of their government budget to education and those that allocate a high proportion of GDP as shown below in figure 4.

If the current patterns of educational participation and financing in each country are projected forward to result in universal access to two years of pre-school, full participation in primary and secondary school for two years, and higher education age participation rates of 30% in LICs and 50% in LMICs respectively using existing costs per student the result is as shown in figure 5. This level of participation is denoted SDG (Limited) as it is a limited form of implementation of the SDGs which does not include large scale TVET, adult and non-formal education and various other possibilities.



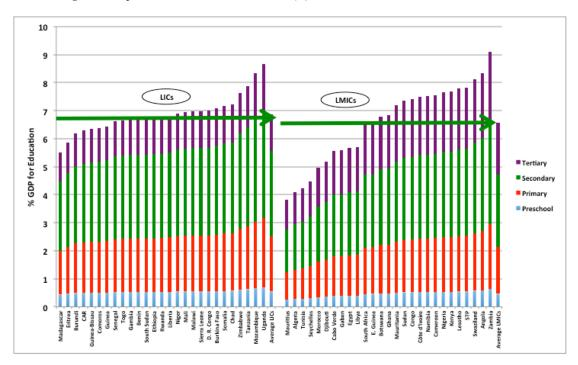


The result is that on average in LICs 13.5% of GDP would be needed to implement SDG (Limited) and about 9.75% in LMICs. Much of the cost lies in expanding tertiary education systems without reducing public subsidies. Most of the rest is in the cost of universalising secondary education.

These projected amounts are not realisable since they are double or triple current costs. They can be compared with the current average allocations of GDP to education of about 4.1% (LICs) and 4.8% (LMICs)<sup>6</sup>. The implication is that expanding existing systems without reforms that reduce costs per student relative to GDP is simply not an option. The AEF could contribute to more general understanding of this fundamental fact of educational financing in Africa.

If African education systems were reformed such that the same enrolment goals were achieved but the costs per student per year were reduced to 12% (preschool), 12% (primary), 20% (secondary) and 30% (tertiary) of GDP per capita the result is as shown below in figure 6. This scenario is SDG (Reform).

#### • Figure 6 Proportion of GDP Needed for SDG(R) with Cot Reforms



In this case, most countries could afford to finance universal access up to grade 12 with expanded tertiary education with about 6.5% of GDP allocated to education. This would require some radical approaches to restructuring educational finance and delivery systems especially at secondary level and above. In summary, the emerging systems using this profile of reform to costs would have most of their funding needs and funding gaps in secondary education and higher education.

-

<sup>&</sup>lt;sup>6</sup> Including contributions from aid

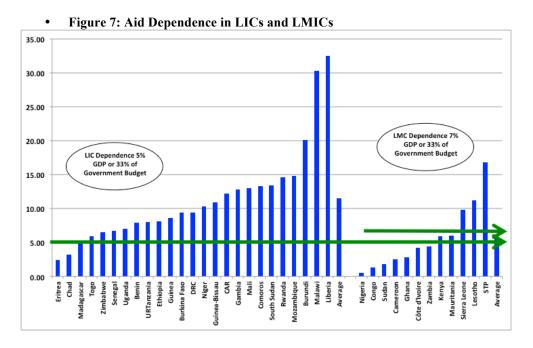
# Annex 5: External Finance as % GDP and Dependence

#### Dependence

More aid could help raise spending towards 6% of GDP. However, higher levels of external support may create aid dependence and distort domestic decision to reflect externally defined priorities. If the AEF is Africa owned and African managed it will be sensitive to external dependence for recurrent and capital financing. If external support is intended to be catalytic leading to transformations that generate sustained development then it must ebb and flow according to need and impact. Over time aid should decrease rather than increase.

A simple indicator of aid dependence is the value of aid as a proportion of GDP. More than half of supported countries have more than 5% of GDP accounted for by aid overall; 35% receive more than 10% of GDP. Above 10% of GDP aid is likely to be financing half or more of government spending and be a very visible component of national politics (Figure 6).

It is likely that about a third of the DCPs are approaching thresholds of aid dependence. Using the available data the picture for LICs and LMICs in Africa is as shown. This data set does not include the richest countries e.g. Algeria, Angola, Botswana, Egypt Gabon, Mauritius, Morocco, Namibia, South Africa, Tunisia. Nor does it include the poorest on which there is no data but aid dependence is probably high e.g. South Sudan, Somalia.

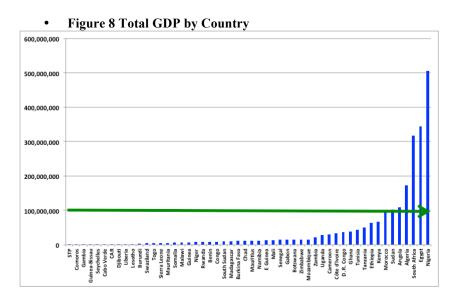


If national budgets represent 15% of GDP as they do on average in LICs then external resources equivalent to 5% of GDP mean that a third of domestic resources are being provided from outside. The threshold is higher in LMICs since they raise more domestic revenue.

It is therefore important at country level to ascertain how much external assistance currently contributes to GDP as a whole and, if it can be attributed to education, how much of education spending is externally financed. Feasible plans should include judgements of sustainability which are likely to plan for a falling share of aid as a proportion of GDP over a defined period. Analysis may also suggest that above a particular threshold, AEF resources should not be allocated if they increase external dependence. The AEF could finance Technical Advisory Groups (TAP) free of conflicts of interest to give advice and negotiate financing and corporate contracts that resulted in increased domestic revenue from appropriate fiscal reforms.

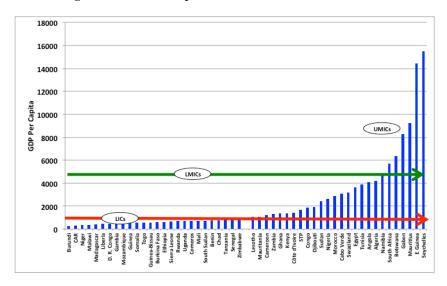
#### African Funding of Education and the AEF

There are seven US\$ 100 billion economies that account for over 70% of the total of Africa's GDP. About 30% of this total GDP is located in North Africa. This is about 40% of the GDP of the LMICs. About 40% of GDP is located in just three countries in SSA – Nigeria, South Africa and Angola. The next ten economies from US\$ 100 billion to US\$ 20 billion account for about 10% of Africa's GDP. Fully 37 countries account for the remaining 20% (Figure 7).



Half of the countries in Africa have incomes per capita less than US\$ 1000. A further 20 fall below US\$ 5000. Six are now low middle income countries (Figure 8). Some of the richer countries are small. All include significant middle classes with relatively high incomes. But even richer countries include poor inhabitants at the lower end of the income distribution.

### • Figure 9 GDP Per Capita Africa



These economic realities are important for the AEF. It means that in terms of domestic resources in Africa, these are concentrated amongst the largest and richest economies. If the AEF is to be endogenously financed, it will need to gather most of its resources from where there is most capacity to finance Pan African initiatives that are African owned. If it is to target the poorest, then it will have to identify where they are living. LMICs and UMICs include

many low income households that may not be materially different from those in the middle of the income distribution in LICs.

# **Annex 6: Matrix of Possibilities**

FINANCING OF THE AEF	Possible Sources	Potential Value	Replenishment
Endowment Fund Trust Fund	Grant or Gift from: Government, MDBs,	Limited by size of endowment	Not necessary if AEF runs from Endowment income
Waqf	Bilaterals Philanthropists Corporate	Could be US\$ 50-500 million if there were multiple partners	Otherwise replenishment of endowment needed periodically
Loan Finance from an MDB	AfDB, IsDB, JICA etc.	US\$50-US\$ 500 million	Interest free loan with no maturity time Or Loan serviced by interest on AEF loans and fees
IFFC Leveraging the Assets of the MDBs.	AfDB	US\$ 100- US\$ 1000 million +	Not relevant. One off leverage to use flows of revenue to increase borrowing by an MDB as per Finance Commission
Integration into Budget of AfDB or other Multilateral development organisation	AfDB or other MDO	US\$50-US\$ 500 million	Integrated into MBD core budget and replenishment process
Subscription Base of Member States	Member States Ministries of Finance, Education, Planning	US\$ 50-100 million annually? Or more?	Annual subscription
Hypothecated Tax which could be pooled	Based on % of VAT, tourism, mining, financial transactions, mobile phones etc.	US\$50-US\$1000 million++	Replenishment automatic

LOCATION	Governance	Capacity	Non Money Contributions
AfDB	AfDB Board + AEF Board	AfDB *****	Space, common services, continental network
ADEA	ADEA Board, AfDB Board, AEF Board	ADEA *	ADEA assets shrinking
AU	ADEA Board, AEF Board, AU	AU **	AU infrastructure
New Site	AEF Board + Stakeholders	TBD	None if green field site Some if located next to existing facility with common services

GAPS IN NATIONAL	Size of Gaps	Type of Gaps	Possible Contribution of AEF
FINANCING OF			
EDUCATION			
Recurrent finance of	US\$ 15 Billion recurrent in	Gaps largest in secondary, especially	Limited through direct funding
education systems to meet	LICs	upper secondary, and higher education	Potentially substantial through
the SDGs	US\$ 27 billion in LMICs	Gap largest in LMICs	catalytic inputs to efficiency,
			effectiveness, and fiscal policy
Capital spending to meet	US\$ 73 billion in LICs and	Gap largest in LICs	Limited through direct funding
SDGs	US\$ 53 billion in LMICs	Largest gaps at higher education and in	Potentially substantial through
		secondary.	catalytic inputs to efficiency,
		•	effectiveness, and fiscal policy
Gaps in technical capability	Considerable limits in	Evidence based policy analysis, planning,	Capacity development for
to promote Efficiency and	capacity	data collation, monitoring and evaluation	African owned and managed
Effectiveness			technical assistance for fund
			mobilisation, policy studies, M
			and E, data analysis
Gaps in incubation of low	Widespread needs for	Curriculum in core subjects,	Proof of concept innovations
cost high gain innovations in	system evolution	High stakes assessment, demand led	
system reform and delivery	-	employer based TVET, Adult literacy	
of educational services			

COORDINATION	Modality	Scale	Cost
AfDB	Close integration with AfDB procedures and priorities	****	Cost should be small if AEF id located in ADB
World Bank	Resonance and complementarity with IDA and IBRD loans in African countries	***	Transaction cost of coordination - small
GPE	Complementarity of grants and loans linked to planning and programme implementation grants Operation in noncompeting sub-sectors Support for countries without significant GPE support	***	Significant costs if active coordination; little cost to non-competing sector awards
IFFC	IFFC mobilisation of new money creates opportunities to finance the AEF as one of the lines of new funding	****	Net gain to AEF since funds would be provided at low cost to AEF either as endowment or loan.

SELECTIVITY	Modality	Criteria	Costs
Sub-sectoral preferences  Thematic curriculum	Identify focus level for AEF support  Identify curriculum	Preschool, primary, lower or upper secondary TVET/FE, Higher Basic Education is targeted by major multi and bi-lateral donors. AEF could make more impact on other sub-sectors. AFDB has some comparative advantages in STEM, HEST and TVET STEM, HEST, TVET and related Service	Costs of interventions may be higher at higher levels but these have to be balanced against benefits. External finance may have greater gain and lower opportunity costs at post-basic level  Cost may be higher in curriculum
preferences	priorities for investment	sector related skills all have strong labour market demand and supply side shortages	areas using equipment. This can be mediated by on-the-job training and CPD and generic approaches to skill acquisition
Geographic and Regional Preferences	Identify cognate groupings of recipients to lower overheads and transaction costs	Decide on regional and poverty linked priorities - North/East/West/Central/Southern Francophone/Lusophone/Anglophone	Control cost through shared facilities, regional knowledge hubs, travel coordination, and shared development programmes
ELIGIBILITY	Modality	Criteria	Costs
Country Income Level	Rank income indicators	GNI per capita World Bank Income distribution etc.	Low for clustering of recipients
Education Development Indicators	Rank education indicators	Completion Rates Education spending as % of GDP Education spending as % of Government spending	Low for clustering of recipients
Fragile States	Classification system (WB, GPE or other	Normal indicators	Low for clustering of recipients
Grants	Grant committee	Criteria for grants to be devised including government domestic resources and effort on education	Low
Loans	Loans Board	Criteria for grants to be devised including government domestic resources and effort on education	High
Credit Guarantees	Loans Board	Criteria for grants to be devised including government domestic resources and effort on education	Medium

INNOVATIVE FINANCE	Possible Sources	Potential Value	Replenishment
Corporate Sponsors	Large MNCs with on-scale	US\$1 million - US\$ 100 million	Fundraising operation needed
	operations		continuously
	Domestic Corps		
Philanthropists	High Net Worth	US\$1 million – US\$ 100 million	Fundraising operation needed
	individuals > US\$ 1		continuously
	million		

Marketed Services	AEF capabilities generate	US\$ 1 million – US\$10 million	Revenue from paid services,
	income		licenses and patents, and
			intellectual property rights
Matching Funds	Any of the above	A multiplier of funds raised 2:1 up to 5:1?	Replenishment depends on core
			fund raising
Tax amnesty on Tax Fraud	Capture illicit flows of	Up to US\$ 50 Billion p.a. in tax evasion	Plenty of headroom to increase
and Illicit Transfer Pricing	money through electronic	for Africa	efficiency of tax amnesty in
	banking systems; offer		exchange for a percentage of
	forfeit of 50% for amnesty		assets illegally acquired
	on past gains.		
Confiscation of Proceeds of	Bank Accounts, Property	Many US\$ Billions -	Consequences of continued law
Crime	and other assets globally		enforcement

Consideration should be given to the development of a detailed investment strategy by the Technical Task Force. Indicative elements of this are identified below.

#### INVESTMENT STRATEGY:

- Business strategy, objectives and plans for the future
- Performance indicators/ Type of fund (open or close)
- Legal structure and formation LPs, GPs, advisors etc
- Fund Value Proposition
- Role of different actors LPs, GPs, Government, private sector etc; How to include private sector in operation stage?
- Target sub sector of education investment mix & diversification (Preschool, Primary, Secondary, Tertiary (higher), Vocational, Special)
- Existing education fund across the globe and Africa. What are the key challenges and learning points which could be taken from these funds which would assist in establishing the feasible AEF?
- Role of technology -
- How is this fund innovative in addressing the African education requirement?
- Greenfield or brownfield assets and its risk mitigation
- Investment criteria
- Duration & target commercial and economic return
- Investment size (deals)
- Investment currencies and its risk mitigation
- Deal flow Poorest population Strategy
- Investors exit options

#### Investor Strategy:

- Target investor group, required capital and fund-raising strategy
- Min/Max investments
- Returns expectation of investors and how fund is achieving the expected returns directly or indirectly?
- Investor outreach strategy
- Investor relation

#### Fund structure/ Governance:

- GP profile
- Management and operation team
- Investment and advisory committee members
- Management fee
- Operation strategy
- Profit and loss sharing mechanism
- Tax strategy
- Legal structure
- Audit

#### Asset management and reporting

- Please describe in detail how portfolio performance is monitored. Provide examples of reports or internal evaluations.
- Explain how reported value is calculated for the Fund's unrealized investments.
- How are maintenance and capital expenditure costs handled? Who determines maintenance and cap ex costs? What kind of processes are in place if costs exceed original business plan expectations?

# **Annex 7: Strategic Recommendations**

# Short Term Actions to be taken by July 2018

Recon	nmendations	Responsible
		Institution
i.	Review the outcomes of the feasibility study, especially the	AfDB/ADEA
	key options outlined, and decide on a course of action	,
ii.	Share the outcomes of the feasibility study with potential	AfDB/ADEA
	contributors, including Governments, RECs, Regional	
	Development Banks, the IsDB and the Government of	
	Japan, to allow them to determine how they could engage	
	with AEF;	
iii.	Prepare and plan for the Nouakchott AU July 2018 Heads	AfDB/ADEA
	of State Summit by doing the following:	
	a) Liaise with the appropriate entities (HRST and/or the	
	chair person office) within the AUC in Addis Ababa to	
	have a common understanding of what needs to be	
	done by AfDB and ADEA before the summit	
	b) Prepare accordingly the AEF documents for	
	consideration by the Permanent Representatives	
	Council (PRC) and the Executive Council (EC) during	
	their pre-summit sessions as per the AUC guidelines	
	c) Strategize regularly (an expert team) to ensure an on-	
	going follow up of the process till the summit and after	
	d) Lobby some of the key players in the process namely	
	Ministers of Education and Foreign Affairs in order to	
	raise their awareness about the AEF initiative	
	e) Give a presentation to the Bureau of Ambassadors accredited to the AUC in Addis Ababa on the initiative	
	to raise their awareness	
	f) Mobilise commitment at the highest political level	
	across the continent targeting some key Heads of State	
	and Governments	
	g) Prepare the AEF documents for the internal AfDB	
	review process entities all the way to the Council of	
	Governors	
	h) Prepare the report for the ADEA Bureau of Ministers	
	extraordinary Committee meeting to adopt the report	
	i) Submit the report to the AU Council of Education	
	Ministers Meeting at the appropriate date	
	j) Prepare the resolutions for adoption by the AU Heads	
	of State Summit in collaboration with the AUC partners	

# Medium Term Actions to be taken by December 2018

Recommendations Responsib
---------------------------

i. Put in place a <i>technical task force</i> with an appropriate budget to make a specific proposal for the funding, location, and modus operandi of the AEF leading to a	
budget to make a specific proposal for the funding,	
detailed business plan and strategically focussed advocacy.  ii. Put in place a professional fund raising development group to explore all possible sources of funding for the AEF and start work on the initial capitalisation and replenishment of the AEF	
iii. Initiate the process of preparing an operation Concept note in line with AfDB format	
iv. Engage in dialogue with RMCs and discuss the idea of committing part of their resource allocation as an initial subscription to AEF	
v. Engage with the AU to convene a series of meetings to operationalize the concept, and agree on sharing of tasks	
to set up the AEF; these meetings should include	
Government officials in charge of education funding, RECs,	
sub-regional development banks such as DBSA and EADB,	
and representatives of the private sector.	
vi. Engage with the AU to endorse the proposal for an AEF and agree on hosting arrangements for the AEF  AfDB/ADEA	
vii. Liaise with ISESCO to establish contact with the Arab Bank for Africa's Economic Development (BADEA).	
viii. Plan regional and national investment conferences targeting multinational companies such as petroleum companies, mining companies, insurance companies, mobile phone companies, big banks, and Foundations among others	
ix. Plan information sharing conferences targeting RECs and RECs Parliaments (e.g. ECOWAS Parliament, SADC Parliament), Sub regional Organizations and similar	
organisations  AfDB/ADEA	
x. Develop a communication strategy for the AEF xi. Plan and undertake advocacy campaigns in some key AfDR/ADEA	
xi. Plan and undertake advocacy campaigns in some key AfDB/ADEA countries	
xii. Involve the United Nations Economic Commission on AfDB/ADEA Africa (UNECA) in the process at an early stage	
xiii. Involve all the Regional Economic Communities (RECs) in the process at an early stage	

# Continuous Actions to be taken in 2018

Recommendations		Responsible
		Institution
i.	Plan visits to development partners Headquarters where	ADEA
	the AEF will be presented and discussed	
ii.	Continue engaging African artists and sports celebrities	ADEA
	as advocates and fundraisers for education	
iii.	Work with the Chair of the Bureau of Ministers, the	ADEA

	Minister of Higher Education and Scientific Research of	
	Senegal to push the AEF approval process	
iv.	Liaise with the Office of President of Senegal to seek the	ADEA
	support of the 10 Heads of State champions of education	
v.	Get the Working Groups (WG) and Inter Country Quality	ADEA
	Nodes (ICQNs) to showcase the initiative in their	
	respective jurisdictions	
vi.	Continue advocacy actions towards Ministers of	ADEA
	Education to confirm their commitment and political	
	support for AEF;	
vii.	Continue dialogue with IsDB with a view to using IsDB's	ADEA/AfDB
	network of public and private financial institutions in its	
	member countries, to leverage financial and technical	
	resources for the AEF.	

# Recommendations for the African Union and African Governments

Recommendations		Responsible Institution
i.	Identify fiscal reforms at the country level to enhance domestic revenue generation to provide sustainable financing for education that would benefit from support from an AEF.	Governments
ii.	Work within national and regional frameworks that already exist to secure their support	Governments
iii.	Explore how to allocate resources and manage them well at all levels with support from an AEF.	Governments
iv.	Promote efficiency and effectiveness to make better use of scarce financial resources	Governments
v.	Develop credible plans for funding education	Governments
vi.	Organise stakeholders' fora at the national level for development partners, policymakers and the private sector to showcase the AEF initiative	Governments
vii.	Take advantage of the launch of the AEF to make the financing of education in Africa the theme of the 31st (2019) or 32nd (2020) Summit of the AU	African Union
viii.	Commit to allocate at least 10% of the funds raised within the AU Self Financing initiative to the AEF	African Union
ix.	Take advantage of the launch of the AEF to discuss the financing of CESA	African Union
X.	Consult regularly with ADEA and AfDB to ensure the smooth implementation and follow up of the AEF initiative.	African Union
xi.	Update the AfDB on the proposed 0.2% tax on commercial transactions to finance its operational budget and programmes and whether part of these	African Union
xii.	resources could be used for the AEF. Leverage the Committee of 10 Champions Heads of State and Government on Education, Science and Technology to promote African ownership of the AEF;	African Union

# **Annex 8 - References**

Adesina A, 2016 quoted in interview with Frey, A (2016) AfDB sees African Eurobond Issuance Slow on Rate Concerns; Club of Mozambique, Maputo <a href="http://clubofmozambique.com/news/afdb-sees-africa-eurobond-issuance-slowing-on-rate-concern/">http://clubofmozambique.com/news/afdb-sees-africa-eurobond-issuance-slowing-on-rate-concern/</a>

African Development Bank (2016) High Fives https://www.afdb.org/en/news-and-events/african-development-bank-accelerates-pace-with-high-5-priorities-15879/

African Development Bank (2013) Ten Year Strategy https://www.afdb.org/en/news-and-events/the-afdb-approves-a-ten-year-strategy-for-africas-transformation-11707/

African Development Bank (2011) Agreement Establishing the African Development Bank https://www.afdb.org/fileadmin/uploads/afdb/Documents/Legal-Documents/Agreement%20Establishing%20the%20ADB%20final%202011.pdf

African Union Commission (2015) Agenda 2063 – The Africa we want https://au.int/en/agenda2063

African Union Commission (2016), Continental Education Strategy for Africa (CESA) 2016-2025 <a href="https://au.int/en/documents/29958/continental-education-strategy-africa-2016-2025">https://au.int/en/documents/29958/continental-education-strategy-africa-2016-2025</a>

Association for the Development of Education in Africa (2017a) Concept Note on the Establishment of an AEF

http://www.adeanet.org/sites/default/files/docs/aef\_draft\_concept\_note.pdf

Association for the Development of Education in Africa (2017b) Strategic Policy Framework for the Implementation of the ADEA 2017 Triennale Recommendations

Association for the Development of Education in Africa (2017c) Financing Education in Africa: The Commitment we need

 $\underline{\text{http://www.adeanet.org/en/knowledge-and-resources/financing-education-in-africa-the-commitment-we-need}$ 

Global Partnership for Education (GPE) 2017 Pledges at GPE Global Financing Conference <a href="https://www.globalpartnership.org/funding/replenishment/pledges">https://www.globalpartnership.org/funding/replenishment/pledges</a>

IBP (International Budget Partnership) and UNICEF (United Nations Children's Fund). 2017. Financing Development for Children in Africa: The State of Budgetary Transparency and Accountability in the Continent. New York: UNICEF. https://www.unicef.org/esaro/Financing-Report-IBP-UNICEF.pdf

ICFGEO (International Commission on Financing Global Education Opportunity). 2016. *The Learning Generation: Investing in Education for a Changing World*. New York: ICFGEO. http://report.educationcommission.org/report/

Lewin, Keith M. 2008. *Strategies for Sustainable Financing of Secondary Schooling in Sub-Saharan Africa*. World Bank Working Paper No. 136, Africa Human Development Series. Washington: World Bank.

 $http://siteresources.worldbank.org/INTAFRREGTOPSEIA/Resources/Study1\_Financing.pdf$ 

———. 2015. Educational Access, Equity and Development: Planning to Make Rights Realities. Fundamentals of Educational Planning Serial Number 97. Paris: UNESCO International Institute for Educational Planning. http://unesdoc.unesco.org/images/0023/002350/235003e.pdf

UNESCO (2016), 2030 Education: Incheon Declaration and Action Framework for the implementation of Sustainable Development Goal 4 United Nation Population (2015): World Population Prospects. <a href="https://esa.un.org/unpd/wpp/">https://esa.un.org/unpd/wpp/</a>

UN (United Nations). 2016. "Goal 4: Ensure Inclusive and Quality Education for All and Promote Lifelong Learning." Sustainable Development Goals. New York: UN. http://www.un.org/sustainabledevelopment/education/

UNESCO. 2015. *EFA Global Monitoring Report: Education for All 2000-2015—Achievements and Challenges*. Paris: UNESCO. http://en.unesco.org/gem-report/report/2015/education-all-2000-2015-achievements-and-challenges

UNESCO. 2017. "Aid to Education Is Stagnating and Not Going to Countries Most in Need." EFA Global Education Monitoring Report Policy Paper 31. Paris: UNESCO. http://unesdoc.unesco.org/images/0024/002495/249568e.pdf

UNESCO 2000 World Education Forum, Dakar, Senegal http://unesdoc.unesco.org/images/0012/001211/121117e.pdf

UNESCO 1990 World Conference on Education for All http://unesdoc.unesco.org/images/0009/000975/097551e.pdf

UNESCO Institute for Statistics (UIS). 2016. Online statistical database. http://uis.unesco.org/

UNICEF. 2015. *The Investment Case for Education and Equity*. New York: UNICEF. https://www.unicef.org/publications/index 78727.html

WIDE (World Inequality Database on Education). 2016. Global Education Monitoring Report. Paris: UNESCO. <a href="http://www.education-inequalities.org">http://www.education-inequalities.org</a>